

## Business tendency in manufacturing, construction, trade and services – January 2021 Impact of COVID-19 pandemic on business tendency – assessment and expectations (Annex)



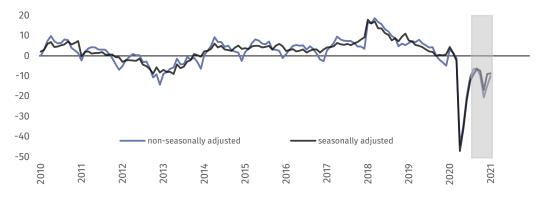
Apart from financial and insurance activities section, in other presented kinds of activities general business climate indicator in January is at a higher level than in the previous month. However, in most of them the indicator is still negative. The most pessimistic assessments are reported by companies operating in the field of accommodation and food service activities. When referring to December 2020, in most of researched areas improvement has been noted –

both in "diagnostic" and "forecast" components.

In the current month – answers provided between 1 and 10 January – supplementary set of questions has been added to the survey. This particular set aims to additionally diagnose the impact of COVID-19 pandemic on business tendency (results in Annex).

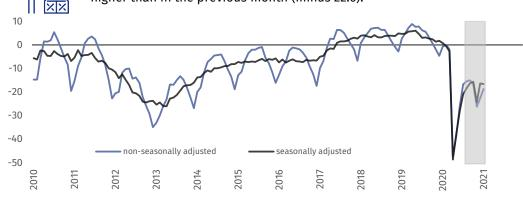
#### Manufacturing (graph 1)

In the current month general business climate indicator (NSA) takes the value minus 9.9 and it is higher than the one reported in December (minus 14.8).



## Construction (graph 2)

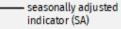
In January general business climate indicator (NSA) takes the value minus 18.7 – higher than in the previous month (minus 22.6).



<sup>&</sup>lt;sup>1</sup> It means that the percentage of entrepreneurs expecting deterioration of their entities' economic situation in the next three months outweighs the percentage of entrepreneurs expecting its improvement.

#### 22.01.2021

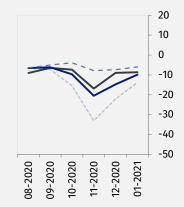
General business climate indicator and its components in the last six months

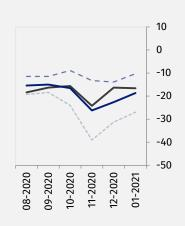


non-seasonally adjusted indicator (NSA)

--- "diagnostic" component (NSA)

----- "forecast" component (NSA)



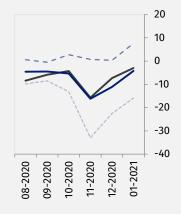




#### Wholesale trade (graph 3)

In the current month general business climate indicator (NSA) takes the value minus 4.2 – higher than the one reported in December (minus 11.1).

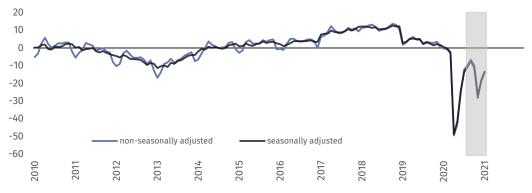


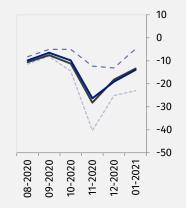


#### Retail trade (graph 4)



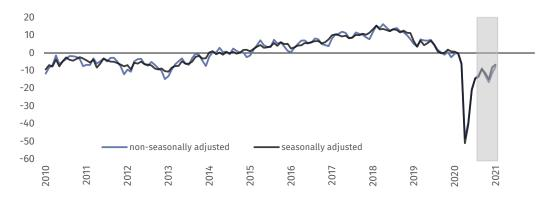
In January general business climate indicator (NSA) takes the value minus 13.9 and it is higher than in December (minus 19.1).

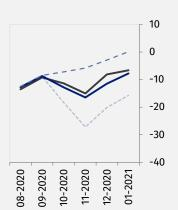




#### **Transportation and storage (graph 5)**

In the current month general business climate indicator (NSA) takes the value minus 7.8 and it is higher than in December (minus 11.5).

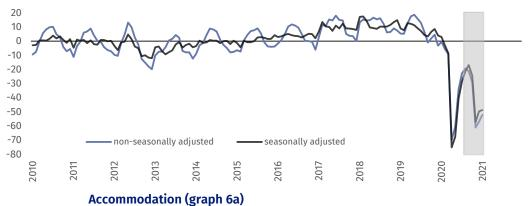




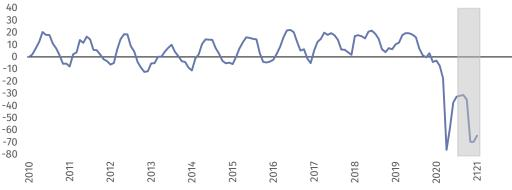
#### Accommodation and food service activities (graph 6)



In January general business climate indicator (NSA) takes the value minus 52.1 versus minus 56.9 in December. Entities operating in accommodation assess business tendency more pessimistically (minus 64.5) than the ones of food service activities (minus 44.9).

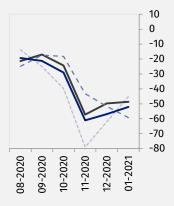


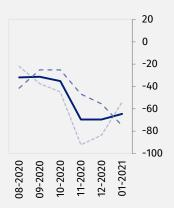


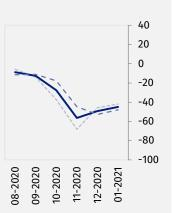


Food service activities (graph 6b)





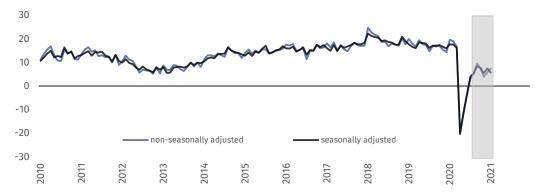


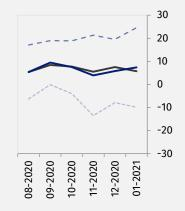




#### Information and communication (graph 7)

In the current month general business climate indicator (NSA) takes the positive value (plus 7.4) and it is higher than in December (plus 5.8).

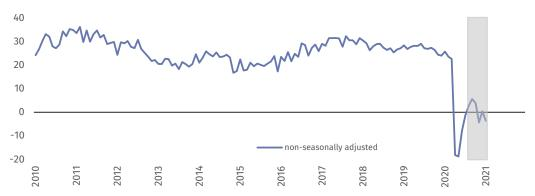


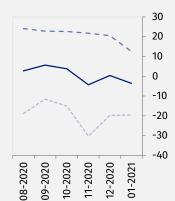




#### Financial and insurance activities (graph 8)<sup>2</sup>

In January general business climate indicator (NSA) takes the value minus 3.6 versus plus 0.4 in December.





 $<sup>^2</sup>$  Time series does not require to be seasonally adjusted. Non-seasonally adjusted data can be analyzed and interpreted in the same way as seasonally adjusted data.

Table 1. Business climate indicators by kind of activity

	SPECIFICATION	Analogous month of the previ- ous year	Previous month	Current month	Long-term average
Manufacturing	seasonally adjusted indicator (SA)	4,4	-9,0	-8,7	3,0
≥ ()	non-seasonally adjusted indicator (NSA)	3,2	-14,8	-9,9	3,0
<b>⊢</b>	"diagnostic" component (NSA)	10,7	-7,4	-6,0	-1,0
	"forecast" component (NSA)	-4,3	-22,1	-13,8	6,9
Construction	seasonally adjusted indicator (SA)	0,8	-16,3	-16,6	-2,1
0-1	non-seasonally adjusted indicator (NSA)	-0,7	-22,6	-18,7	-2,0
	"diagnostic" component (NSA)	9,6	-13,9	-10,3	-5,7
(XIX) 	"forecast" component (NSA)	-11,0	-31,3	-27,0	1,7
Wholesale trade	seasonally adjusted indicator (SA)	4,5	-7,3	-3,0	4,3
CS	non-seasonally adjusted indicator (NSA)	4,0	-11,1	-4,2	4,3
	"diagnostic" component (NSA)	14,1	0,3	7,6	9,0
	"forecast" component (NSA)	-6,2	-22,5	-15,9	-0,5
Retail trade	seasonally adjusted indicator (SA)	0,5	-18,2	-13,4	-4,1
<u> </u>	non-seasonally adjusted indicator (NSA)	-0,3	-19,1	-13,9	-4,1
	"diagnostic" component (NSA)	9,2	-13,1	-4,8	-3,8
0 0	"forecast" component (NSA)	-9,7	-25,1	-23,0	-4,5
Transportation	seasonally adjusted indicator (SA)	0,7	-8,1	-6,6	-0,3
and storage	non-seasonally adjusted indicator (NSA)	-0,5	-11,5	-7,8	-0,3
	"diagnostic" component (NSA)	6,5	-2,9	0,1	0,4
	"forecast" component (NSA)	-7,5	-20,1	-15,7	-1,1
Accommodation and food service	seasonally adjusted indicator (SA)	3,0	-49,7	-48,7	0,9
activities	non-seasonally adjusted indicator (NSA)	-0,5	-56,9	-52,1	0,9
\\\\\\\\\\\\\\\\\\\\\\\\\\\\\\\\\\\\\\	"diagnostic" component (NSA)	8,0	-51,8	-59,2	-0,9
U U U	"forecast" component (NSA)	-9,0	-62,0	-45,0	2,6
Information and	seasonally adjusted indicator (SA)	17,7	7,5	5,7	19,0
communication O	non-seasonally adjusted indicator (NSA)	19,7	5,8	7,4	19,0
	"diagnostic" component (NSA)	33,7	19,5	24,6	25,9
<u>ம்</u> ^ம்	"forecast" component (NSA)	5,6	-7,9	-9,9	12,1
Financial and in-	seasonally adjusted indicator (SA) <sup>3</sup>				
surance activities	non-seasonally adjusted indicator (NSA)	25,7	0,4	-3,6	27,7
_ (\$)	"diagnostic" component (NSA)	42,1	20,5	12,5	33,9
	"forecast" component (NSA)	9,2	-19,8	-19,6	21,5

 $<sup>^3</sup>$  Time series does not require to be seasonally adjusted. Non-seasonally adjusted data can be analyzed and interpreted in the same way as seasonally adjusted data.

### **Annex**

# Impact of COVID-19 pandemic on business tendency – assessments and expectations

Survey was conducted between 1 and 10 January 2021 on a sample of entities operating in manufacturing, construction, trade as well as services. As opposed to regular part of surveys, answers to additional set of questions were provided voluntarily. In questions 1, 4 and 5 percent of respondents' answers to a given variant is presented. In other questions it is average of values given. Data were aggregated according to methodology of aggregation (weighing) which is used by default in regular survey.

Table 2. Survey data on impact of COVID-19 pandemic on business tendency

	÷ 0			   <del> </del>		\\\\\\\\\\\\\\\\\\\\\\\\\\\\\\\\\\\\\\
Questions		।। छित्रे		00		Accommoda-
	Manufactu- ring	Construc- tion	Wholesale trade	Retail trade	Transportation and storage	tion and food service activi- ties
			_		-	
1. Negative effects of coronavirus pa	ndemic and its	impact on you	business a	ctivity in the c	urrent month will	be:
minor	62,4	54,9	63,9	51,0	51,5	12
serious	22,7	21,1	20,9	33,6	28,8	37
a threat to company's stability	5,7	12,4	7,1	11,9	14,4	49,
lack of negative effects	9,2	11,6	8,1	3,5	5,3	0,
Please, estimate what is the perce law agreement, self-employed, in situations:  remote work and similar forms of	terns, agents et	c.) who will be	affected in	the current m	onth by each of th	ne following
work	9,5	10,4	25,5	15,2	15,6	6
unplanned absence due to holidays, childcare, looking after family mem- ber etc.	4,4	6,7	6,1	5,4	4,8	18
absence of employees resulting from quarantine or other restrictions	3,3	9,3	3,7	6,0	5,2	10
comi-finished products raw mate			ntage) in or	ders placed b	y customers on yo	ur company'
semi-finished products, raw mate Regardless of the reason for chan	rials, goods or s ge and in comp	services etc.? arison to the s	tuation whe	en there was r	no pandemic:	1
Regardless of the reason for chan	rials, goods or s	services etc.?	_	-	-	1
Regardless of the reason for chan change [%]	rials, goods or s ge and in comp -5,3 restrictions take field of border	services etc.? arison to the s -13,8 en by Polish p r traffic) to con	-8,0 ublic author	-9,0 ities (but also	-16,6 the ones resultin	-56
Regardless of the reason for chan change [%]  4. If the current measures as well as tions of other countries, e.g. in th questionnaire persisted for a prol	rials, goods or s ge and in comp -5,3 restrictions take field of border	services etc.? arison to the s -13,8 en by Polish p r traffic) to con	-8,0 ublic author	-9,0 ities (but also	-16,6 the ones resultin	-56 g from ac- filling in the
Regardless of the reason for chan change [%]  4. If the current measures as well as tions of other countries, e.g. in the questionnaire persisted for a prol less than a month	rials, goods or s ge and in comp -5,3 restrictions take e field of border onged period, I	services etc.? arison to the s -13,8 een by Polish p r traffic) to com now many mon	-8,0 ublic author	-9,0 ities (but also virus function ur enterprise	-16,6 the ones resultining at the time of survive?	-56
Regardless of the reason for chan change [%]  4. If the current measures as well as tions of other countries, e.g. in the questionnaire persisted for a prol less than a month circa 1 month	rials, goods or s ge and in comp -5,3 restrictions tak e field of border onged period, I	services etc.? arison to the s -13,8 ten by Polish p r traffic) to com now many mon	-8,0  ublic author abat corona ths could yo	-9,0 ities (but also virus function ur enterprise	the ones resulting at the time of survive?	-56 g from ac- filling in the
Regardless of the reason for chan change [%]  4. If the current measures as well as tions of other countries, e.g. in th questionnaire persisted for a prol less than a month circa 1 month 2 – 3 months	rials, goods or s ge and in comp -5,3 restrictions tak e field of border onged period, I 1,8 4,6	en by Polish p r traffic) to con ow many mon  2,2 6,5	ublic author that corona ths could yo 4,7	-9,0 ities (but also virus function our enterprise 1,3 2,9	the ones resulting at the time of survive?	-56 g from ac- filling in the  10 9
Regardless of the reason for chan change [%]  4. If the current measures as well as tions of other countries, e.g. in the questionnaire persisted for a prol less than a month circa 1 month 2 - 3 months 4 - 6 months	rials, goods or s ge and in comp -5,3 restrictions take e field of border onged period, I 1,8 4,6 19,1	en by Polish p r traffic) to com ow many mon  2,2 6,5 25,4	-8,0  ublic author abat corona ths could you 1,7 4,7 14,8	-9,0 ities (but also virus function our enterprise  1,3 2,9 19,5	the ones resulting at the time of survive?  2,6 5,6 19,6	g from ac- filling in the
Regardless of the reason for chan change [%]  4. If the current measures as well as tions of other countries, e.g. in the questionnaire persisted for a prol less than a month circa 1 month 2 - 3 months 4 - 6 months more than 6 months  5. Is your company expecting in the o	rials, goods or sege and in comp  -5,3  restrictions take efield of border onged period, I  1,8 4,6 19,1 24,2 50,3	en by Polish property for the services etc.?  -13,8  en by Polish property for traffic) to contow many mon  2,2  6,5  25,4  22,8  43,1  the occurrence	-8,0  ublic author that coronarths could you	-9,0 ities (but also virus function our enterprise  1,3 2,9 19,5 21,9 54,4 gridlocks or t	the ones resulting at the time of survive?  2,6 5,6 19,6 19,1 53,1 heir increase?	-56 g from ac- filling in the  10 9 39
Regardless of the reason for chan change [%]  4. If the current measures as well as tions of other countries, e.g. in the questionnaire persisted for a prol less than a month circa 1 month 2 – 3 months 4 – 6 months more than 6 months  5. Is your company expecting in the or Regardless of the cause of gridlocks	rials, goods or sege and in comp  -5,3  restrictions take efield of border onged period, I  1,8 4,6 19,1 24,2 50,3	en by Polish property for the services etc.?  -13,8  en by Polish property for traffic) to contow many mon  2,2  6,5  25,4  22,8  43,1  the occurrence	-8,0  ublic author that coronarths could you	-9,0 ities (but also virus function our enterprise  1,3 2,9 19,5 21,9 54,4 gridlocks or t	the ones resulting at the time of survive?  2,6 5,6 19,6 19,1 53,1 heir increase?	-56 g from ac- filling in the
Regardless of the reason for chan change [%]  4. If the current measures as well as tions of other countries, e.g. in the questionnaire persisted for a prol less than a month circa 1 month 2 – 3 months 4 – 6 months more than 6 months  5. Is your company expecting in the of Regardless of the cause of gridlocks yes, minor	rials, goods or sege and in comp  -5,3  restrictions take field of border onged period, to 1,8 4,6 19,1 24,2 50,3  current month to and in compari	ervices etc.? arison to the s -13,8 een by Polish p r traffic) to com now many mon 2,2 6,5 25,4 22,8 43,1 he occurrence son to the situ	tuation who  -8,0  ublic author nbat corona ths could yo  1,7  4,7  14,8  23,6  55,2  of payment ation when	-9,0 ities (but also virus function our enterprise  1,3 2,9 19,5 21,9 54,4 gridlocks or t	the ones resulting at the time of survive?  2,6 5,6 19,6 19,1 53,1 heir increase?	-56 g from ac- filling in the  10 9 39 26
Regardless of the reason for chanchange [%]  4. If the current measures as well as tions of other countries, e.g. in the questionnaire persisted for a problems than a month circa 1 month 2 – 3 months 4 – 6 months more than 6 months  5. Is your company expecting in the cause of gridlocks yes, minor yes, serious	rials, goods or sege and in comp  -5,3  restrictions take efield of border onged period, in the second of the seco	services etc.? arison to the s -13,8 ten by Polish p r traffic) to com now many mon 2,2 6,5 25,4 22,8 43,1 the occurrence son to the situ	-8,0    Jubic author   1,7   4,7   14,8   23,6   55,2     of payment   1,1   1,2   1,2   1,1   1,2   1,1   1,2   1,1   1,2   1,2   1,1   1,2   1,1   1,2   1,1   1,2   1,1   1,2   1,1   1,2   1,2   1,1   1,2   1,2   1,1   1,2   1,2   1,1   1,2   1	-9,0 ities (but also virus function ur enterprise  1,3 2,9 19,5 21,9 54,4 gridlocks or t	the ones resulting at the time of survive?  2,6 5,6 19,6 19,1 53,1 heir increase? pandemic:  34,7	-56 g from ac- filling in the  10 9 39 26 13
Regardless of the reason for chan change [%]  4. If the current measures as well as tions of other countries, e.g. in the questionnaire persisted for a prol less than a month circa 1 month 2 – 3 months 4 – 6 months more than 6 months  5. Is your company expecting in the or Regardless of the cause of gridlocks yes, minor yes, serious yes, threatening company's stability	rials, goods or sege and in comp  -5,3  restrictions take efield of border onged period, I  1,8 4,6 19,1 24,2 50,3  current month tand in compari	en by Polish pr traffic) to comow many mon  2,2 6,5 25,4 22,8 43,1 he occurrence son to the situ	1,7 4,7 14,8 23,6 55,2 of payment ation when 1 9,2	-9,0 ities (but also virus function ur enterprise  1,3 2,9 19,5 21,9 54,4 gridlocks or tehere was no page 11,8	the ones resulting at the time of survive?  2,6 5,6 19,6 19,1 53,1 heir increase? pandemic:  34,7 10,3	-56 g from ac- filling in the  10 9 39 26 13
Regardless of the reason for chan change [%]  4. If the current measures as well as tions of other countries, e.g. in the questionnaire persisted for a problem of the countries	rials, goods or sege and in compe -5,3  restrictions take field of border onged period, I - 1,8 - 4,6 - 19,1 - 24,2 - 50,3  current month transition of the comparison of the	services etc.? arison to the s -13,8  en by Polish p r traffic) to con now many mon  2,2 6,5 25,4 22,8 43,1  he occurrence son to the situ  34,2 12,7 4,0 49,1	1,7 14,8 23,6 55,2 of payment ation when 1 9,2 1,4 38,3	-9,0 ities (but also virus function ur enterprise  1,3 2,9 19,5 21,9 54,4 gridlocks or t there was no part of the second	10,00 pandemic: -16,6 the ones resulting at the time of survive? -16,6 -19,6 -19,1 -53,1	-56 g from ac- filling in the  10 g 39 26 13
Regardless of the reason for chan change [%]  4. If the current measures as well as tions of other countries, e.g. in the questionnaire persisted for a prol less than a month circa 1 month 2 - 3 months 4 - 6 months more than 6 months  5. Is your company expecting in the or Regardless of the cause of gridlocks yes, minor yes, serious yes, threatening company's stability we do not expect any	rials, goods or sege and in compe -5,3  restrictions take field of border onged period, I - 1,8 - 4,6 - 19,1 - 24,2 - 50,3  current month transition of the comparison of the	services etc.? arison to the s -13,8  en by Polish p r traffic) to con now many mon  2,2 6,5 25,4 22,8 43,1  he occurrence son to the situ  34,2 12,7 4,0 49,1	1,7 14,8 23,6 55,2 of payment ation when 1 9,2 1,4 38,3	-9,0 ities (but also virus function ur enterprise  1,3 2,9 19,5 21,9 54,4 gridlocks or t there was no part of the second	10,00 pandemic: -16,6 the ones resulting at the time of survive? -16,6 -19,6 -19,1 -53,1	-5 g from ac- filling in the

In the case of quoting data from the Statistics Poland, please provide information: "Statistics Poland data source", and in the case of publishing calculations made on data published by the Statistics Poland, please provide information: "Own study based on Statistics Poland data".

Prepared by:

Macroeconomic Studies and Finance Statistics Department

Director Mirosław Błażej

Office: tel. (+48 22) 608 37 73

Issued by:

The Spokesperson for the President of Statistics Poland Karolina Banaszek

Mobile: (+48) 695 255 011



www.stat.gov.pl/en/



@StatPoland



@GlownyUrzadStatystyczny

#### **Press Office**

Office: tel. (+48 22) 608 34 91, 608 38 04

e-mail: obslugaprasowa@stat.gov.pl

#### **Related information**

Business tendency in manufacturing, construction, trade and services

#### Data available in databases

Knowledge Database Business Tendency

Macroeconomic Data Bank

#### Terms used in official statistics

**Business tendency** 



This document was prepared with European Commission financial contribution. Ideas presented here are Statistics Poland notions, so they should not be seen in any cases as European Commission official opinions reflections.

