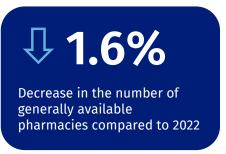


# Pharmacies and pharmaceutical outlets in 2023

15.05.2024



At the end of 2023, there were operating 11.5 thousand pharmacies (generally available and dispensaries) and 1.1 thousand pharmaceutical outlets in which 57.8 thousand pharmacists and pharmaceutical technicians were employed.

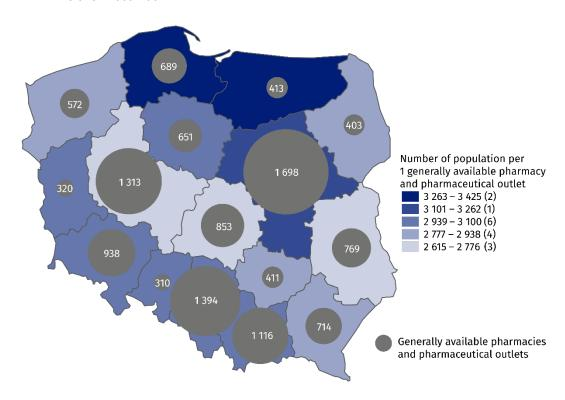
## Pharmacies and pharmaceutical outlets

At the end of 2023, there were operating 11.5 thousand generally available pharmacies (decrease of 1.6% in comparison with the previous year) and 1.1 thousand pharmaceutical outlets (by 2.5% less than a year earlier). Additionally, there were 24 dispensaries (as in 2022).

The night duties were fulfilled permanently by 2.2% generally available pharmacies, temporarily – by 15.3% pharmacies. The sales of medical products by mail order using the website (via e-pharmacies) were carried out by 197 pharmacies and 6 pharmaceutical outlets.

There were on average 2 996 persons per one generally available pharmacy and pharmaceutical outlet (by 40 more than in the previous year). The highest number of inhabitants per one generally available pharmacy and pharmaceutical outlet was recorded in Pomorskie Voivodship (3 425), while the lowest – in Lubelskie Voivodship (2 615).

Map 1. Generally available pharmacies and pharmaceutical outlets by voivodships in 2023
As of 31 December



The number of population per one generally available pharmacy and pharmaceutical outlet amounted to 2 996 persons

## **Employed in pharmacies and pharmaceutical outlets**

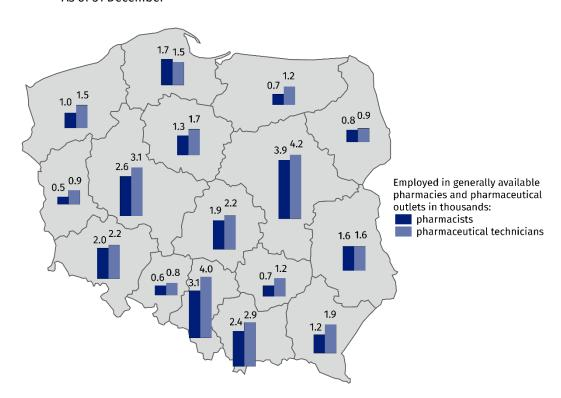
As of 31 December 2023, generally available pharmacies, dispensaries and pharmaceutical outlets employed 63.2 thousand employees<sup>1</sup>, of which 25.9 thousand pharmacists and 31.9 thousand pharmaceutical technicians (compared to 2022 respectively increase by 0.4% and decrease by 0.3%). Like a year earlier, the vast majority of employees were females (83.4% of pharmacists and 94.6% of pharmaceutical technicians).

Table 1. Employed in pharmacies and pharmaceutical outlets in 2023

Specification	Total	Of which	
		pharmacists	pharmaceutical technicians
Generally available pharmacies	61358	25701	30379
Dispensaries	209	91	53
Pharmaceutical outlets	1655	130	1450

Map 2. Employed in generally available pharmacies and pharmaceutical outlets by voivodships in 2023

As of 31 December



In the case of quoting data from the Statistics Poland, please provide information: "Statistics Poland data source", and in the case of publishing calculations made on data published by the Statistics Poland, please provide information: "Own study based on Statistics Poland data".

Pharmacies and pharmaceutical outlets employed 25.9 thousand pharmacists and 31.9 thousand pharmaceutical technicians

<sup>&</sup>lt;sup>1</sup> Concerns employed persons for whom this is the main workplace. Total number of employed covers all employees in an establishment, including non-medical staff (e.g. cashiers, manual workers) as well as owners and co-owners of pharmacies.

Prepared by:

Statistical Office in Kraków

Director Agnieszka Szlubowska

Phone: (+48 12) 420 40 50

Issued by: **Press Office** 

Mobile: (+48) 695 255 032

Phone: (+48 22) 608 38 04, (+48 22) 449 41 45,

(+48 22) 608 30 09

e-mail: obslugaprasowa@stat.gov.pl

stat.gov.pl/en/

@StatPoland

@GlownyUrzadStatystyczny

gus\_stat

glownyurzadstatystycznygus

in glownyurzadstatystyczny

## **Related information**

Health and health care in 2022

Methodological report. Health and health care statistics - Statistics Poland's reports

## Data available in databases

Local Data Bank -> Health care, social welfare and benefits to the family

Knowledge Databases -> Society -> Health and Health care

# Terms used inn official statistics

Generally available pharmacy

**Dispensary** 

Pharmaceutical outlet

The main workplace