

Information on entities of the national economy entered in the REGON register - March 2024

11.04.2024



A decrease in the number of newly registered entities in relation to the previous month

As at the end of March 2024 the REGON register included 5 188.2 thous. of national economy entities. The number of newly registered entities in March amounted to 32.8 thous., i.e. by 15.5% less than a month before.

Newly registered entities in the REGON register

The number of newly registered entities decreased in March (by 15.5%) compared to the previous month. A decrease in the number of newly registered entities was recorded for companies (by 5.9%). An increase compared to the previous month was recorded for natural persons conducting economic activity (by 5.7%).

Table 1. Entities of the national economy in the REGON register^a

SPECIFICATION	March 2024	February 2024=100
TOTAL entities of the national economy in the REGON register	5 188 182	100.3
Newly registered entities	32 775	84.5
Deregistered entities	18 925	99.2
Entities with suspended activity	754 854	99.5

^a applies to legal persons, organizational entities without legal personality and natural persons conducting economic activity (excluding persons tending private farm in agriculture).

Deregistered entities from the REGON register

In March, 18.9 thous. entities were deregistered from the REGON register, i.e. by 0.8% less than in the previous month. There was a decrease in the number of deregistered commercial companies (by 1.1%). The number of deregistered limited liability company decreased (by 2.0%).

Entities with suspended activity in the REGON register

Entities with suspended activity at the end of March accounted for 14.5% of the total number of registered entities. A decrease in the number of entities with suspended activity (by 0.5%) compared to the previous month was recorded. A decrease in the number of entities with suspended activity was recorded in the section trade; repair of motor vehicles (by 1.5%), manufacturing (by 1.0%), education (by 0.9%).

A decrease in the number of deregistered commercial companies by 1.1% in relation to the previous month

A decrease in the number of entities with suspended activity by 0.5% in relation to the previous month

Chart 1. The number of newly registered entities entered in the REGON register

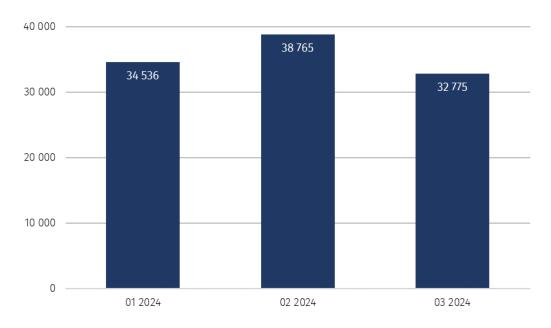


Chart 2. The number of newly registered and deregistered entities in the REGON register by PKD sections in March 2024

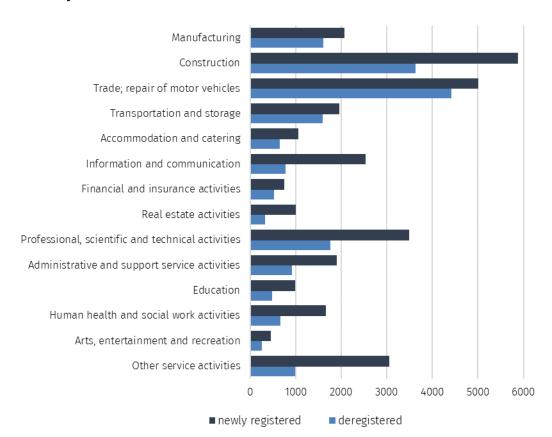
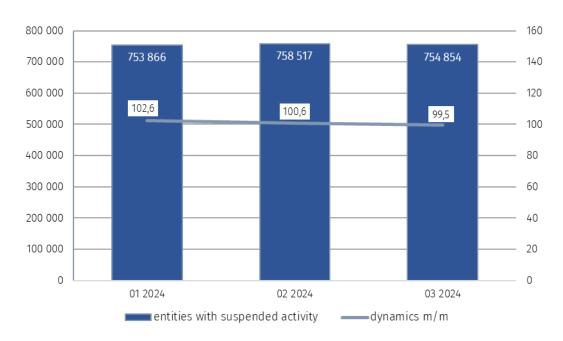


Chart 3. The number of entities with suspended activity in the REGON register



In case of quoting Statistics Poland data, please provide information: "Source of data: Statistics Poland", and in case of publishing calculations made on data published by Statistics Poland, please include the following disclaimer: "Own study based on figures from Statistics Poland".

Prepared by:

Programming, Coordination of Statistical Surveys and Registers Department

Deputy Director Ireneusz Budzyński

Phone: (+48 22) 608 33 59

Press Office

Phone: (+48 22) 608 38 04

e-mail: obslugaprasowa@stat.gov.pl

Issued by:

The Spokesperson for the President of Statistics Poland

Karolina Banaszek

Phone: (+48) 695 255 011

www.stat.gov.pl/en/

У @StatPoland

GlownyUrzadStatystyczny

gus_stat

glownyurzadstatystycznygus

in glownyurzadstatystyczny

Related information

Monthly information on entities of the national economy entered in the REGON register

Quarterly information on entities of the national economy entered in the REGON register

Structural changes of groups of the national economy entities in the REGON register, 2023

Data available in databases

Local Data Bank (BDL)

Terms used in official statistics

Entity of the national economy

Legal Form

<u>Activity executable</u>

Principal kind of activity