

Information on entities of the national economy entered in the REGON register - May 2023

12.06.2023

₹ 3.6%

A decrease in the number of newly registered entities in relation to the previous month

As at the end of May 2023 the REGON register included 5 054.0 thous. of national economy entities, i.e. by 0.3% more than a month before (3.4% more than in the corresponding period of the previous year).

Newly registered entities in the REGON register

The number of newly registered entities decreased in May (by 3.6%) compared to the previous month. An increase was recorded for newly registered companies (by 7.5%), including civil law partnerships (by 20.8%) and natural persons conducting economic activity (by 1.2%).

Table 1. Entities of the national economy in the REGON register^a

SPECIFICATION	May 2023	April 2023=100
TOTAL entities of the national economy in the REGON register	5 054 010	100.3
Newly registered entities	31 848	96.4
Deregistered entities	16 825	98.4
Entities with suspended activity	678 116	99.4

^a applies to legal persons, organizational entities without legal personality and natural persons conducting economic activity (excluding persons tending private farm in agriculture).

Deregistered entities from the REGON register

In May, 1.6% less entities were deregistered from the REGON register than in the previous month. A decrease in the number of deregistered natural persons conducting economic activity was recorded (by 1.8%). An increase in the number of deregistered entities was recorded for commercial companies (by 7.3%).

Entities with suspended activity in the REGON register

Entities with suspended activity as at the end of May 2023 accounted for 13.4% of the total number of registered entities in the REGON register. A decrease of entities with suspended activity compared to the previous month was recorded in the section accommodation and catering (by 7.4%), arts, entertainment and recreation activities (by 5.1%), administrative and support service activities (by 1.9%).

An increase in the number of newly registered commercial companies by 6.5% in relation to the previous month

A decrease in the number of deregistered civil law partnerships by 12.3% in relation to the previous month

A decrease in the number of entities with suspended activity by 0.6% in relation to the previous month

Chart 1. The number of newly registered entities entered in the REGON register

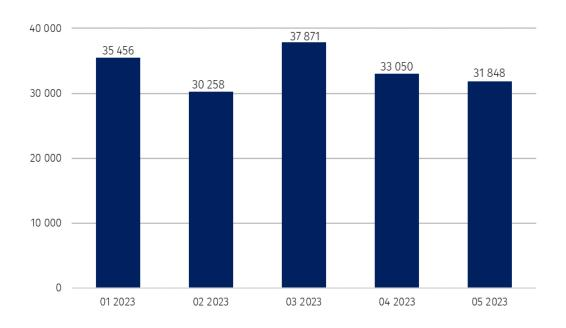


Chart 2. The number of newly registered and deregistered entities in the REGON register by PKD sections

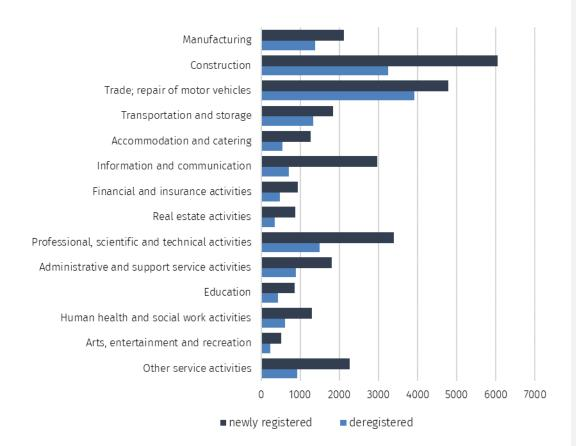
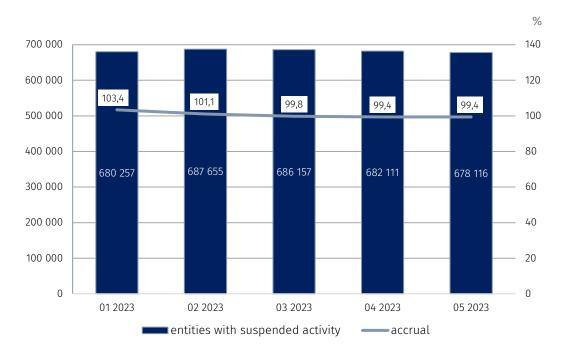


Chart 3. The number of entities with suspended activity in the REGON register



In case of quoting Statistics Poland data, please provide information: "Source of data: Statistics Poland", and in case of publishing calculations made on data published by Statistics Poland, please include the following disclaimer: "Own study based on figures from Statistics Poland".

Prepared by:

Standards and Registers Department

Director Ireneusz Budzyński

Phone: (+48 22) 608 31 15

Press Office

Phone: (+48 22) 608 38 04

e-mail: obslugaprasowa@stat.gov.pl

Issued by:

The Spokesperson for the President of Statistics Poland

Karolina Banaszek

Phone: (+48) 695 255 011

www.stat.gov.pl/en/

GlownyUrzadStatystyczny

gus_stat

glownyurzadstatystycznygus

in glownyurzadstatystyczny

Related information

Monthly information on entities of the national economy entered in the REGON register

Quarterly information on entities of the national economy entered in the REGON register

Structural changes of groups of the national economy entities in the REGON register, 2022

Data available in databases

Local Data Bank (BDL)

Terms used in official statistics

Entity of the national economy

Legal Form

Activity executable

Principal kind of activity