

# Information on entities of the national economy entered in the REGON register - April 2023

11.05.2023



12.7%

A decrease in the number of newly registered entities in relation to the previous month

As at the end of April 2023 the REGON register included 5 039.3 thous. of national economy entities, i.e. by 0.3% more than a month before (3.5% more than in the corresponding period of the previous year).

### **Newly registered entities in the REGON register**

A decrease in the number of newly registered entities was recorded for civil law partnerships (by 33.7%) and commercial companies (by 22.7%) in relation to the previous month. The number of newly registered natural persons conducting economic activity decreased (by 13.4%).

Table 1. Entities of the national economy in the REGON register<sup>a</sup>

SPECIFICATION	April 2023	March 2023=100
TOTAL entities of the national economy in the REGON register	5 039 337	100.3
Newly registered entities	33 050	87.3
Deregistered entities	17 097	68.7
Entities with suspended activity	682 111	99.4

<sup>&</sup>lt;sup>a</sup> applies to legal persons, organizational entities without legal personality and natural persons conducting economic activity (excluding persons tending private farm in agriculture).

#### **Deregistered entities from the REGON register**

In April, 31.3% less entities were deregistered from the REGON register than in the previous month. A decrease in the number of deregistered entities was recorded for companies (by 57.8%) and natural persons conducting economic activity (by 24.9%).

# **Entities with suspended activity in the REGON register**

Entities with suspended activity as at the end of April 2023 accounted for 13.5% of the total number of registered entities in the REGON register. A decrease of entities with suspended activity compared to the previous month was recorded in the section accommodation and catering (by 4.6%), arts, entertainment and recreation activities (by 2.7%), administrative and support service activities (by 1.6%).

A decrease in the number of newly registered companies by 23.6% in relation to the previous month

A decrease in the number of deregistered commercial companies by 63.9% in relation to the previous month

A decrease in the number of entities with suspended activity by 0.6% in relation to the previous month

Chart 1. The number of newly registered entities entered in the REGON register

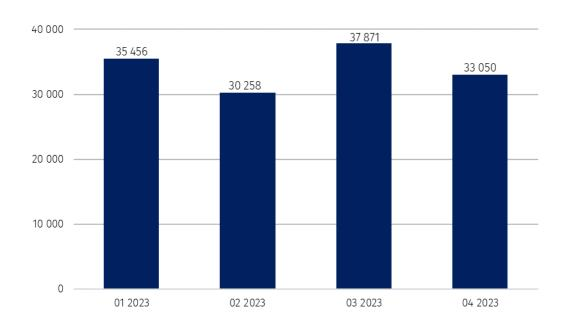


Chart 2. The number of newly registered and deregistered entities in the REGON register by PKD sections

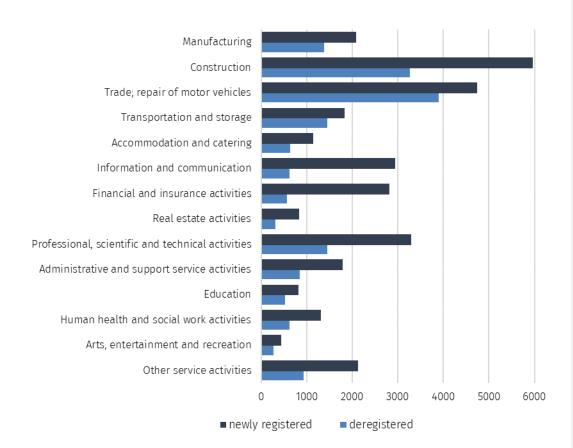
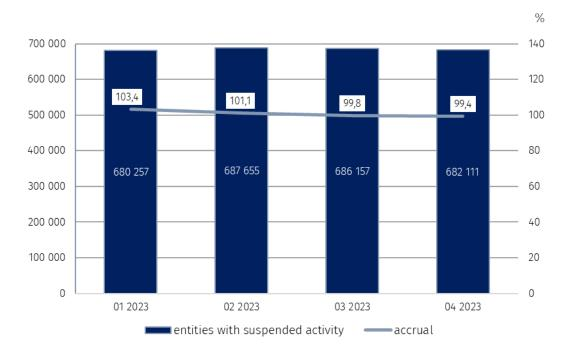


Chart 3. The number of entities with suspended activity in the REGON register



In case of quoting Statistics Poland data, please provide information: "Source of data: Statistics Poland", and in case of publishing calculations made on data published by Statistics Poland, please include the following disclaimer: "Own study based on figures from Statistics Poland".

Prepared by:

**Standards and Registers Department** 

Director Ireneusz Budzyński

Phone: (+48 22) 608 31 15

**Press Office** 

Phone: (+48 22) 608 38 04

e-mail: obslugaprasowa@stat.gov.pl

Issued by:

The Spokesperson for the President of Statistics Poland

Karolina Banaszek

Phone: (+48) 695 255 011

www.stat.gov.pl/en/

**G**lownyUrzadStatystyczny

gus\_stat

glownyurzadstatystycznygus

in glownyurzadstatystyczny

## **Related information**

Monthly information on entities of the national economy entered in the REGON register

Quarterly information on entities of the national economy entered in the REGON register

Structural changes of groups of the national economy entities in the REGON register, 2022

# Data available in databases

Local Data Bank (BDL)

## **Terms used in official statistics**

Entity of the national economy

**Legal Form** 

<u>Activity executable</u>

Principal kind of activity