

Information on entities of the national economy entered in the REGON register - September 2022

11.10.2022



9.6%

An increase in the number of newly registered entities in relation to the previous month

As at the end of September 2022 the REGON register included 4 957.6 thous. of national economy entities, i.e. by 0.4% more than a month before (3.4% more than in the corresponding period of the previous year).

Newly registered entities in the REGON register

An increase in the number of newly registered entities was recorded for natural persons conducting economic activity (by 8.0%) compared to the previous month. Natural persons conducting economic activity accounted for 81.4% of all newly registered entities in the RE-GON register. The number of newly registered companies increased (by 7.7%), including limited liability companies (by 6.1%) in relation to the previous month.

Table 1. Entities of the national economy in the REGON register^a

SPECIFICATION	September 2022	August 2022=100
TOTAL entities of the national economy in the REGON register	4 957 587	100.4
Newly registered entities	35 558	109.6
Deregistered entities	16 636	113.7
Entities with suspended activity	626 668	101.2

^a applies to legal persons, organizational entities without legal personality and natural persons conducting economic activity (excluding persons tending private farm in agriculture).

Deregistered entities from the REGON register

In September, 13.7% more entities were deregistered from the REGON register in relation to the previous month. An increase in the number of deregistered entities was recorded for companies (by 28.4%) and natural persons conducting economic activity (by 9.3%) compared to the previous month.

Entities with suspended activity in the REGON register

Entities with suspended activity as at the end of September 2022 accounted for 12.6% of the total number of registered entities in the REGON register. An increase in the number of entities with suspended activity compared to the previous month was noted in section of accommodation and catering (by 38.4%), real estate activities (by 1.9%), administrative and support service activities (by 1.9%).

An increase in the number of newly registered civil partnerships by 26.9% in relation to the previous month

An increase in the number of deregistered commercial companies by 33.7% in relation to the previous month

An increase in the number of entities with suspended activity by 1.2% in relation to the previous month

Chart 1. The number of newly registered entities entered in the REGON register

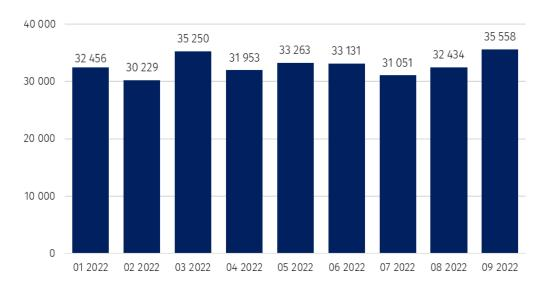


Chart 2. The number of newly registered and deregistered entities in the REGON register by PKD sections

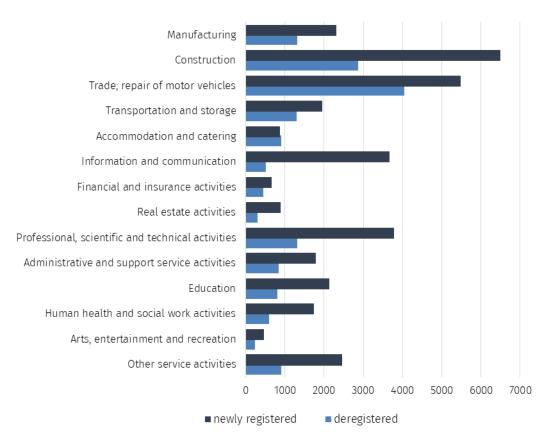
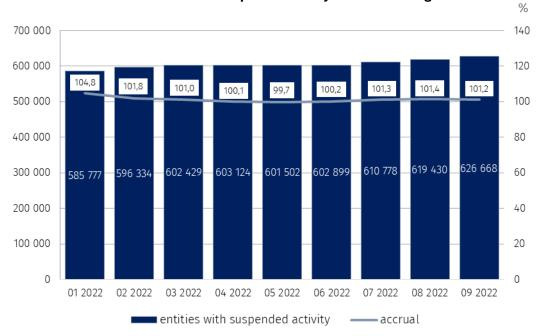


Chart 3. The number of entities with suspended activity in the REGON register



In case of quoting Statistics Poland data, please provide information: "Source of data: Statistics Poland", and in case of publishing calculations made on data published by Statistics Poland, please include the following disclaimer: "Own study based on figures from Statistics Poland".

Prepared by:

Standards and Registers Department

Director Ireneusz Budzyński

Phone: (+48 22) 608 31 15

Press Office

Phone: (+48 22) 608 38 04

e-mail: obslugaprasowa@stat.gov.pl

Issued by:

The Spokesperson for the President of Statistics Poland

Karolina Banaszek

Phone: (+48) 695 255 011

www.stat.gov.pl/en/

GlownyUrzadStatystyczny

gus_stat

glownyurzadstatystycznygus

in glownyurzadstatystyczny

Related information

Monthly information on entities of the national economy entered in the REGON register

Quarterly information on entities of the national economy entered in the REGON register

Structural changes of groups of the national economy entities in the REGON register, 2021

Data available in databases

Local Data Bank (BDL)

Terms used in official statistics

Entity of the national economy

Legal Form

Activity executable

Principal kind of activity