

22.05.2023

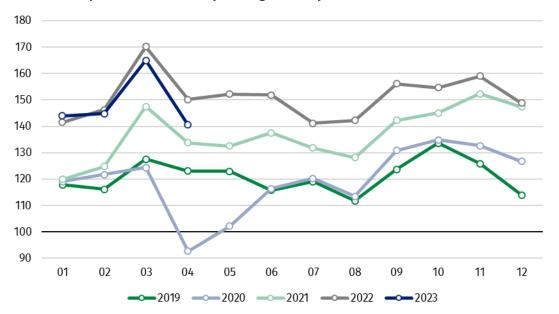
Index numbers of sold production of industry in April 2023^{a)}



Decrease in sold production of industry as compared to April 2022 In April 2023, sold production of industry was by 6.4% lower than in April 2022, when an increase was recorded by 12.4% as compared to the corresponding period of the previous year, whereas in comparison with March 2023, it decreased by 14.8%. In the period January-April of 2023, sold production of industry was by 1.9% lower than in the corresponding period of 2022, which saw an increase by 14.9% as compared to the corresponding period of 2021.

After eliminating the seasonal factors, in April 2023 sold production of industry reached the level lower by 3.4% than in the corresponding month of 2022 and by 1.6% lower as compared to March 2023.

Chart 1. Sold production of industry (average monthly level in 2015=100)



In April 2023, among the main industrial groupings there was a significant decrease per year in the production of energy – by 14.5%, durable consumer goods – by 13.5%, intermediate goods – by 10.8% and non-durable consumer goods – by 5.3%. An increase was observed in the production of capital goods – by 7.2%.

After seasonal adjustment, a decrease in sold industrial production in April 2023 amounted to 3.4% per year

a) Reported data; comprise enterprises with 10 or more persons employed.

Table 1. Index numbers of sold production of industry a) (constant prices)

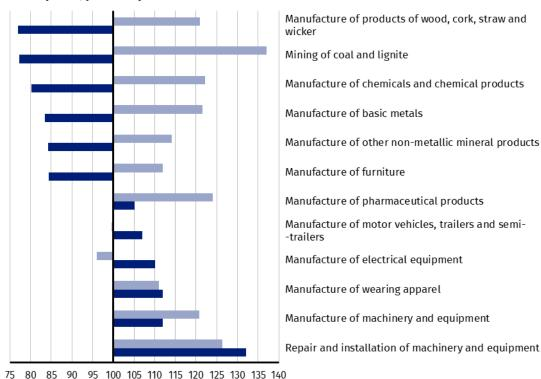
	2023						
SPECIFICATION	03	04	03	04	01-04	03	04
	previous month =100		previous year =100			monthly average of 2015 =100	
INDUSTRY	113.9*	85.2	97.0*	93.6	98.1	165.0*	140.6
Mining and quarrying	108.8*	85.5	92.6*	88.3	96.0	101.1*	86.4
Manufacturing	115.9*	85.9	99.6	94.4	99.6	167.5*	143.9
Electricity, gas, steam and air conditioning supply	99.2*	74.2	76.8*	85.7	86.0	173.3*	128.6
Water supply; sewerage waste management and re- mediation activities	108.9	97.7	96.7*	96.2	97.4	149.4*	146.0

a) Data including final information on production and prices in March and reported data in April.

According to the preliminary data, in April 2023 as compared to April 2022, a decrease in sold production (in constant prices) was reported in 25 (out of 34) industry divisions, among others, in manufacture of products of wood, cork, straw and wicker – by 23.0%, manufacture of chemicals and chemical products – by 19.8%, manufacture of basic metals – by 16.6%, manufacture of other non-metallic mineral products – by 15.7%, manufacture of furniture – by 15.6%, in electricity, gas, steam and air conditioning supply – by 14.3%, in manufacture of paper and paper products – by 12.4%, manufacture of rubber and plastic products – by 9.3%, manufacture of food products – by 8.6%.

An increase in sold production of industry, as compared to April 2022, was recorded in 9 divisions, among others, in repair and installation of machinery and equipment – by 32.1%, in manufacture of machinery and equipment – by 12.0%, manufacture of electrical equipment – by 10.1%, manufacture of motor vehicles, trailers and semi-trailers – by 7.0%.

Chart 2. Index numbers of sold production of industry by selected NACE divisions (constant prices; previous year =100)

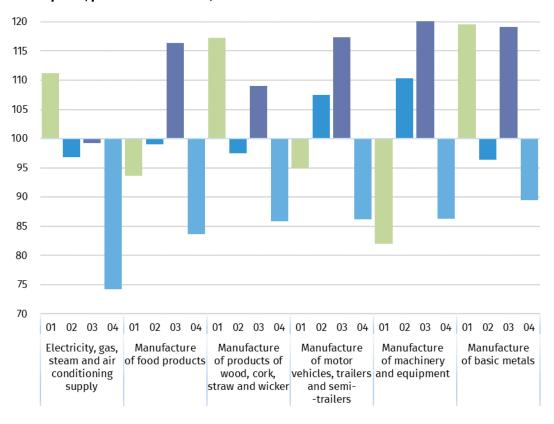


Share of production value of industry divisions, which saw a decrease in comparison to April 2022, stood at 77.6%

^{*} Data revised.

As compared to March 2023, a decrease in sold production (in constant prices) in April 2023 was recorded in 33 (out of 34) industry divisions, among others, in electricity, gas, steam and air conditioning supply – by 25.8%, in manufacture of electrical equipment – by 18.1%, manufacture of furniture – by 16.9%, manufacture of computer, electronic and optical products – by 16.6%, manufacture of food products – by 16.3%, manufacture of rubber and plastic products – by 14.7%, manufacture of chemicals and chemical products – by 14.2%, manufacture of products of wood, cork, straw and wicker – by 14.1%, manufacture of motor vehicles, trailers and semi-trailers – by 13.8%.

Chart 3. Index numbers of sold production of industry by selected NACE divisions (constant prices; previous month =100)



In case of quoting Statistics Poland data, please provide information: "Source of data: Statistics Poland", and in case of publishing calculations made on data published by Statistics Poland, please include the following disclaimer: "Own study based on figures from Statistics Poland"

Prepared by:

Enterprises Department

Director Katarzyna Walkowska

Phone: (+48 22) 608 31 25

Press Office

Phone: (+48 22) 608 38 04

e-mail: obslugaprasowa@stat.gov.pl

Issued by:

The Spokesperson for the President of Statistics Poland

Karolina Banaszek

Phone: (+48) 695 255 011

www.stat.gov.pl/en/

G@GlownyUrzadStatystyczny

gus_stat

glownyurzadstatystycznygus

in glownyurzadstatystyczny

Related information

Statistical Bulletin

Socio-economic situation of the country

Data available in databases

Knowledge Database - Industrial Production

Macroeconomic Data Bank

Macroeconomic indicators

Local Data Bank

Terms used in official statistics

Sold production of industry

Seasonally un-adjusted index of sold production of industry

Seasonally adjusted index of sold production of industry

Production of capital goods

Production of non-durable consumer goods

Production of durable consumer goods

Production of intermediate goods

Production of goods related to energy