

24.04.2023

Index numbers of sold production of industry in March 2023^{a)}



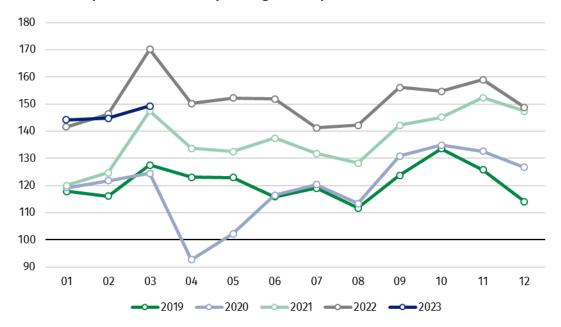
2.9%

Decrease in sold production of industry as compared to March 2022

In March 2023, sold production of industry was by 2.9% lower than in March 2022, when an increase was recorded by 15.4% as compared to the corresponding period of the previous year, whereas in comparison with February 2023, it increased by 14.1%. In the period January-March of 2023, sold production of industry was by 0.6% lower than in the corresponding period of 2022, which saw an increase by 16.0% as compared to the corresponding period of 2021.

After eliminating the seasonal factors, in March 2023 sold production of industry reached the level lower by 2.5% than in the corresponding month of 2022 and by 1.0% lower as compared to February 2023.

Chart 1. Sold production of industry (average monthly level in 2015=100)



In March 2023, among the main industrial groupings there was a significant decrease per year in the production of energy – by 20.7%, while a smaller drop in the production of durable consumer goods – by 9.0% and intermediate goods – by 8.5%. An increase was observed in the production of capital goods – by 20.7% and a slight growth in non-durable consumer goods – by 1.0%.

After seasonal adjustment, a decrease in sold industrial production in March 2023 amounted to 2.5% per year

a) Reported data; comprise enterprises with 10 or more persons employed.

Table 1. Index numbers of sold production of industry a) (constant prices)

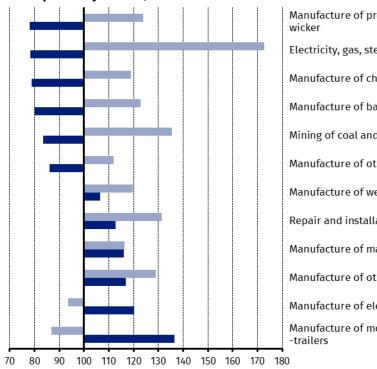
	2023						
SPECIFICATION	02	03	02	03	01-03	02	03
	previous month =100		previous year =100			monthly average of 2015 =100	
INDUSTRY	100.6*	114.1	99.0*	97.1	99.4	144.8*	165.2
Mining and quarrying	102.1*	109.0	103.5	92.8	98.3	92.9*	101.3
Manufacturing	100.9*	115.8	99.2*	99.6	100.8	144.5*	167.4
Electricity, gas, steam and air conditioning supply	96.8*	101.0	95.8*	78.2	88.9	174.7*	176.4
Water supply; sewerage waste management and re- mediation activities	101.8*	108.9	99.2*	96.6	96.7	137.1*	149.3

a) Data including final information on production and prices in February and reported data in March.

According to the preliminary data, in March 2023 as compared to March 2022, a decrease in sold production (in constant prices) was reported in 20 (out of 34) industry divisions, among others, in manufacture of products of wood, cork, straw and wicker - by 22.0%, in electricity, gas, steam and air conditioning supply - by 21.8%, in manufacture of chemicals and chemical products – by 21.2%, manufacture of basic metals – by 19.8%, in mining of coal and lignite – by 16.6%, in manufacture of other non-metallic mineral products - by 13.9%, manufacture of paper and paper products - by 12.2%, manufacture of furniture - by 8.9%, manufacture of metal products - by 7.1%.

An increase in sold production of industry, as compared to March 2022, was recorded in 13 divisions, among others, in manufacture of motor vehicles, trailers and semi-trailers – by 36.5%, manufacture of electrical equipment - by 20.3%, manufacture of other transport equipment - by 16.8%, manufacture of machinery and equipment - by 16.0%, in repair and installation of machinery and equipment - by 12.6%.

Chart 2. Index numbers of sold production of industry by selected NACE divisions (constant prices; previous year =100)



Manufacture of products of wood, cork, straw and

Electricity, gas, steam and air conditioning supply

Manufacture of chemicals and chemical products

Manufacture of basic metals

Mining of coal and lignite

Manufacture of other non-metallic mineral products

Manufacture of wearing apparel

Repair and installation of machinery and equipment

Manufacture of machinery and equipment

Manufacture of other transport equipment

Manufacture of electrical equipment

Manufacture of motor vehicles, trailers and semi-

03 2022 03 2023 a decrease in comparison to March 2022, stood at 71.1%

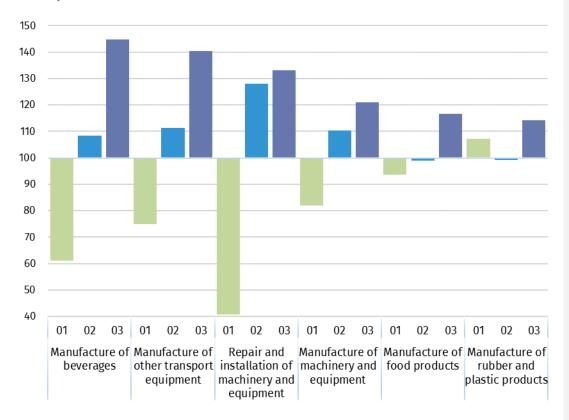
Share of production value of

industry divisions, which saw

^{*} Data revised.

As compared to February 2023, an increase in sold production (in constant prices) in March 2023 was recorded in all industry divisions, among others, in manufacture of beverages – by 44.9%, manufacture of other transport equipment – by 40.5%, in repair and installation of machinery and equipment – by 33.1%, in manufacture of other non-metallic mineral products – by 26.5%, manufacture of machinery and equipment – by 21.1%, manufacture of basic metals – by 19.2%, manufacture of motor vehicles, trailers and semi-trailers – by 17.2%, manufacture of food products – by 16.7%.

Chart 3. Index numbers of sold production of industry by selected NACE divisions (constant prices; previous month =100)



In case of quoting Statistics Poland data, please provide information: "Source of data: Statistics Poland", and in case of publishing calculations made on data published by Statistics Poland, please include the following disclaimer: "Own study based on figures from Statistics Poland"

Prepared by:

Enterprises Department

Director Katarzyna Walkowska

Phone: (+48 22) 608 31 25

Press Office

Phone: (+48 22) 608 38 04

e-mail: obslugaprasowa@stat.gov.pl

Issued by:

The Spokesperson for the President of Statistics Poland

Karolina Banaszek

Phone: (+48) 695 255 011

www.stat.gov.pl/en/

GlownyUrzadStatystyczny

gus_stat

glownyurzadstatystycznygus

in glownyurzadstatystyczny

Related information

Statistical Bulletin

Socio-economic situation of the country

Data available in databases

Knowledge Database - Industrial Production

Macroeconomic Data Bank

Macroeconomic indicators

Local Data Bank

Terms used in official statistics

Sold production of industry

Seasonally un-adjusted index of sold production of industry

Seasonally adjusted index of sold production of industry

Production of capital goods

Production of non-durable consumer goods

Production of durable consumer goods

Production of intermediate goods

Production of goods related to energy