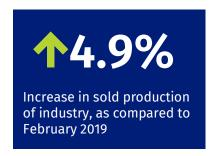


Index numbers of sold production of industry in February 2020^{a)}

19.03.2020

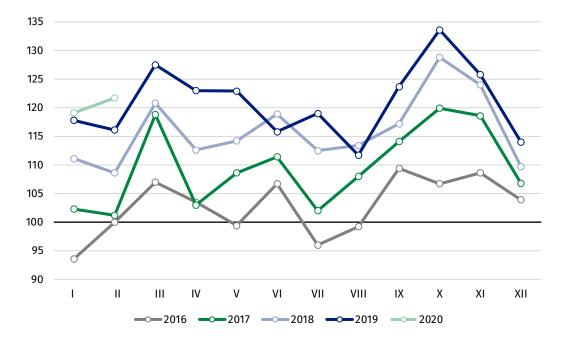


In February 2020, sold production of industry was by 4.9% higher than in February 2019, which saw 6.9% increase, whereas in comparison with January 2020, it increased by 2.2%. In the period January-February of 2020, sold production of industry was by 2.7% higher than in the corresponding period of 2019, which saw a 6.7% increase.

After eliminating the seasonal factors, in February 2020 sold production of industry reached the level higher by 3.2% than in the corresponding month of 2019 and by 1.3% higher as compared to January 2020.

After seasonal adjustment, an increase in sold industrial production in February 2020 amounted to 3.2% per year

Chart 1. Sold production of industry (average monthly level in 2015=100)



In all main industrial groupings, in February 2020, as compared to the previous year, an increase of production was recorded. The production of capital goods increased by 5.9%, intermediate goods – by 5.2%, durable consumer goods – by 4.6%, non-durable consumer goods – by 3.6% and in the production of energy – by 1.3%.

a) Reported data; comprise enterprises with 10 or more persons employed.

Table 1. Index numbers of sold production of industry (constant prices)

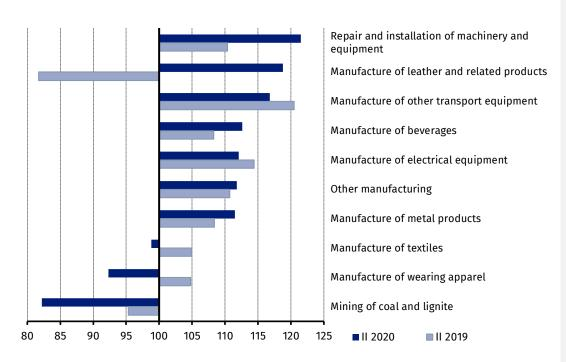
SPECIFICATION	II 2020			I-II 2020 ^{a)}
	l 2020=100	II2019=100	monthly average of 2015=100	I-II 2019=100
INDUSTRY	102.2	104.9	121.7	102.7
Mining and quarrying	116.6	90.8	79.9	90.2
Manufacturing	102.7	105.7	123.1	103.5
Electricity, gas, steam and air conditioning supply	94.4	101.5	128.0	97.8
Water supply; sewerage waste management and remediation activities	100.6	104.5	118.0	104.8

a) Data including final information on production and prices in January and reported data in February.

According to the preliminary data, in February 2020, as compared to February 2019, an increase in sold production (in constant prices) was reported in 28 (out of 34) industry divisions, among others, in manufacture of other transport equipment – by 16.8%, manufacture of electrical equipment – by 12.1%, manufacture of metal products – by 11.5%, manufacture of other non-metallic mineral products – by 7.0%, manufacture of coke and refined petroleum products – by 6.0%, manufacture of paper and paper products – by 5.6%. A decrease in sold production of industry, as compared to February 2019, was recorded in 6 divisions, among others, in mining of coal and lignite – by 17.8%, in manufacture of wearing apparel – by 7.7%, in manufacture of textiles – by 1.2%.

Share of production value of industry divisions, which saw an increase in their index numbers, stood at 95.6%

Chart 2. Index numbers of sold production of industry by selected NACE divisions (constant prices; previous year =100)



Prepared by:

Enterprises Department Director Katarzyna Walkowska

Tel: (+48 22) 608 31 25

Issued by:

The Spokesperson for the President of Statistics Poland

Karolina Banaszek

Mobile: (+48) 695 255 011

Press Office

Office: tel. (+48 22) 608 34 91, 608 38 04

e-mail: obslugaprasowa@stat.gov.pl







Related information

Statistical Bulletin

Socio-economic situation of the country

Data available in databases

Knowledge Database - Industrial Production

Macroeconomic Data Bank

Macroeconomic indicators

Local Data Bank

Terms used in official statistics

Sold production of industry

Seasonally un-adjusted volume index of sold production of industry

Seasonally adjusted volume index of sold production of industry

Production of capital goods

Production of non-durable consumer goods

Production of durable consumer goods

Production of intermediate goods

Production of goods related to energy