

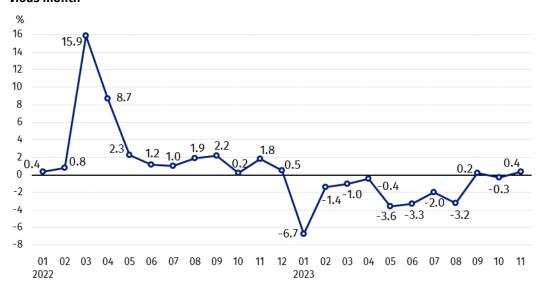
Prices of agricultural products in November 2023

20.12.2023

18.6%

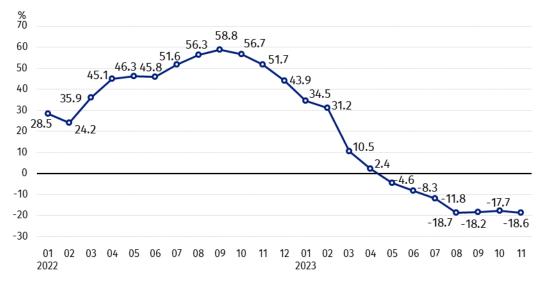
a decrease in procurement prices of basic agricultural products in comparison with November 2022 Procurement prices of basic agricultural products¹ increased in November 2023 in comparison with the previous month (by 0.4%), while compared to the corresponding period of the last year decreased (by 18.6%).

Chart 1. Changes in procurement prices of basic agricultural products in relation to the previous month



In November 2023 compared to October 2023 the procurement prices of cows' milk increased

Chart 2. Changes in procurement prices of basic agricultural products in relation to the corresponding month of the previous year



Procurement prices of basic agricultural products, except pigs for slaughter, in November 2023 were lower than those recorded in November 2022

¹ Wheat, rye, cattle for slaughter, pigs for slaughter, poultry, cows' milk

Procurement prices and marketplace prices received by farmers

In November 2023, in comparison with the previous month, as well as compared to the corresponding period of the last year, both in procurement and on marketplaces, prices of most agricultural products were lower. On a monthly basis the prices of barley, maize and cows' milk in procurement, cattle for slaughter on marketplaces as well as oats and potatoes on both markets increased. On an annual basis more was paid for cattle for slaughter on marketplaces, pigs for slaughter in procurement, and also for potatoes in procurement and on marketplaces.

Table 1. Prices of agricultural products (excluding VAT) in November 2023

Specification	Procurement prices			Marketplaces prices		
	11 2023					
	in zloty	10 2023=100	11 2022=100	in zloty	10 2023=100	11 2022=100
Cereal grain ² – per 1 dt						
Wheat	87.94	97.8	57.4	115.43	97.8	67.0
Rye	63.79	93.4	51.5	90.19	97.1	64.8
Barley	82.85	100.9	60.3	108.22	99.1	68.3
Triticale	73.22	92.0	51.9	99.22	97.2	64.9
Oat	95.68	115.8	69.5	102.49	100.6	73.5
Maize	61.04	111.9	56.5	132.50	96.6	75.4
Potatoes³– per 1 dt	77.15	116.4	122.5	227.00	100.4	133.3
Animals for slaughter – per kg						
Cattle (excl. calves) ⁴	9.88	97.4	91.1	11.46	103.0	113.2
of which young cattle	10.20	96.8	93.2		•	
Pigs ^a	7.80	97.9	105.0		•	•
Poultry	5.34	96.9	80.9		•	·
Cows' milk – per 1 hl	207.22	105.9	76.6		•	•

a – No data.

Data on procurement prices were calculated on the basis of information on value and quantity of procurement by legal persons and independent organizational entities without legal personality (without natural persons). Indices of procurement prices and prices received by farmers on marketplaces were calculated on the basis of absolute data expressed with more precision than In the tables.

² Procurement prices – excluding sowing seed.

³ Procurement prices – total (of which: edible early kinds, seed, edible late, industrial, of which starch). Marketplaces prices – edible excluding early kinds.

⁴ Marketplaces prices – average weighted price of cattle for slaughter calculated with the adoption of the structure of procurement quantity of young cattle and cows for slaughter.

Prices of major agricultural products in November 2023

In November 2023 procurement price of **wheat** (87.94 PLN per dt) decreased in comparison with October this year (by 2.2%), as well as with the corresponding period of the last year (by 42.6%). On marketplaces, wheat was sold for 115.43 PLN per dt, i.e. by 2.2% cheaper than in the previous month and by 33.0% – than in November 2022.

The price of **rye** in procurement (63.79 PLN per dt) was lower by 6.6% compared to October this year and by 48.5% in comparison with November last year. The transaction price of rye on marketplace (90.19 PLN per dt) decreased by 2.9% on a monthly basis and by 35.2% on an annual basis.

In November 2023 77.15 PLN was paid per dt of **potatoes** in procurement, i.e. by 16.4% more than in the previous month and by 22.5% – than in the corresponding period 2022. The price of potatoes on marketplaces (227.00 PLN per dt) increased by 0.4% as related to October this year and by 33.3% compared to November 2022.

The procurement price of **cattle for slaughter** (9.88 PLN per kg) was lower on a monthly basis (by 2.6%), as well as on an annual basis (by 8.9%). On marketplaces cattle for slaughter (11.46 PLN per kg) was sold by 3.0% more expensive than in October this year and by 13.2% – than in the corresponding period of the last year.

In November 2023 7.80 PLN was paid per kg of **pigs for slaughter** in procurement, i.e. by 2.1% less than a month ago, but by 5.0% more than a year ago.

The procurement price of **poultry for slaughter** (5.34 PLN per kg) decreased in comparison with October this year (by 3.1%), as well as compared to the same period of the last year (by 19.1%).

207.22 PLN was paid in procurement per hl of **cows' milk**, i.e. by 5.9% more than in the previous month, but by 23.4% less than in November 2022.

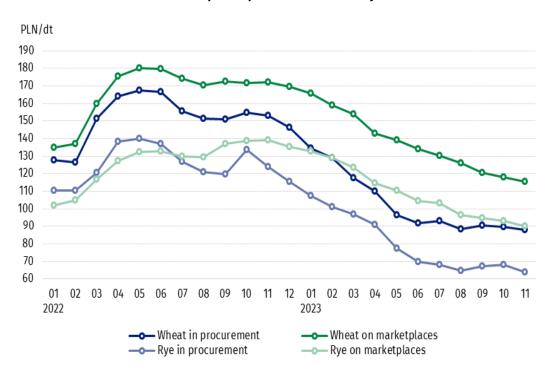


Chart 3. Procurement and marketplaces prices of wheat and rye

Chart 4. Procurement and marketplaces prices of potatoes

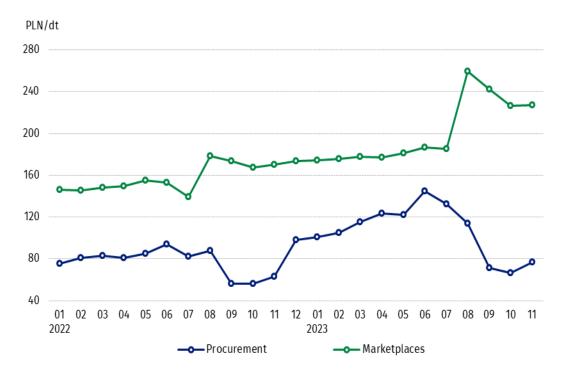


Chart 5. Procurement and marketplaces prices of cattle for slaughter and pigs for slaughter

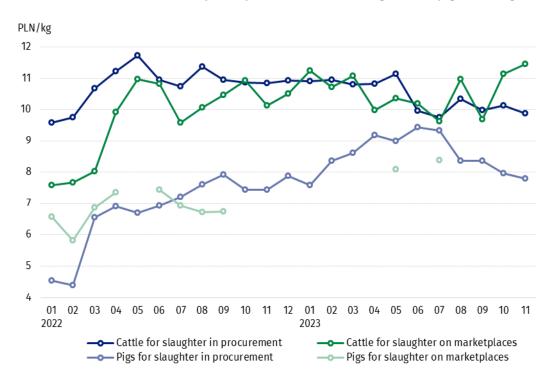
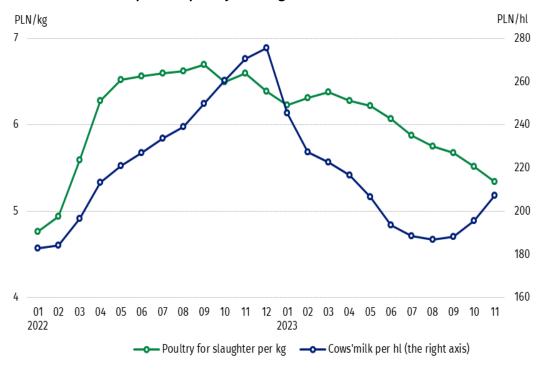


Chart 6. Procurement prices of poultry for slaughter and cows' milk



The differentiation of the level of prices of basic agricultural products in particular voivodships is presented in Table 2 for procurement prices and in Table 3 for prices obtained by farmers on marketplaces (Excel sheet).

In case of quoting Statistics Poland data, please provide information: "Source of data: Statistics Poland", and in case of publishing calculations made on data published by Statistics Poland, please include the following disclaimer: "Own study based on figures from Statistics Poland".

Prepared by:

Trade and Services Departament

Director Ewa Adach-Stankiewicz

Phone: (+48 22) 608 31 24

Press Office

Phone: (+48 22) 608 38 04

e-mail: obslugaprasowa@stat.gov.pl

Issued by:

The Spokesperson for the President of Statistics Poland

Karolina Banaszek

Phone: (+48) 695 255 011

www.stat.gov.pl/en/

@StatPoland

@GlownyUrzadStatystyczny

gus_stat

glownyurzadstatystycznygus

in glownyurzadstatystyczny

Related information

Socio-economic situation of the country in 2023

Procurement and prices of agricultural products in 2022

Prices in the national economy in 2021

Data available in databases

BDL - Prices in agriculture (monthly and annual data)

DBW - Prices in agriculture (monthly and annual data)

Terms used in official statistics

Procurement of agricultural products

Procurement prices

<u>Marketplace</u>

Marketplace prices