

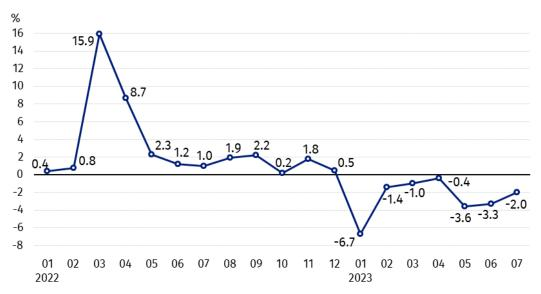
Prices of agricultural products in July 2023

22.08.2023



a decrease in procurement prices of basic agricultural products in comparison with July 2022 Procurement prices of basic agricultural products¹ decreased in July 2023 in comparison with the previous month (by 2.0%) as well as while compared to the corresponding period of the last year (by 11.8%).

Chart 1. Changes in procurement prices of basic agricultural products in relation to the previous month



In July 2023, compared to June 2023, the procurement prices of all basic agricultural products except wheat decreased

Chart 2. Changes in procurement prices of basic agricultural products in relation to the corresponding month of the previous year



Procurement prices of basic agricultural products, except pigs for slaughter, in July 2023 were lower than those recorded in July 2022

¹ Wheat, rye, cattle for slaughter, pigs for slaughter, poultry, cows' milk

Procurement prices and marketplace prices received by farmers

In July 2023, in comparison with the previous month, as well as compared to the corresponding period of the last year, both in procurement and on marketplaces, prices of most agricultural products were lower. On a monthly basis an increase in prices of wheat, oats and maize in procurement was noted and on an annual basis — cattle for slaughter on marketplaces, as well as potatoes and pigs for slaughter on both markets.

Table 1. Prices of agricultural products (excluding VAT) in July 2023

Specification	Procurement prices			Marketplaces prices		
	07 2023					
	in zloty	06 2023=100	07 2022=100	in zloty	06 2023=100	07 2022=100
Cereal grain² – per 1 dt						
Wheat	93.13	101.5	59.8	130.46	97.4	74.8
Rye	68.20	97.3	53.7	103.34	99.0	79.5
Barley	78.52	97.7	62.8	121.98	97.5	80.1
Triticale	80.04	96.1	59.2	112.82	97.0	75.3
Oat	80.73	101.6	73.2	115.04	99.6	89.4
Maize	87.06	101.7	64.0	143.01	97.4	82.8
Potatoes³– per 1 dt	132.24	91.2	160.3	185.56	99.4	133.6
Animals for slaughter						
– per kg Cattle (excl. calves) ⁴	9.75	97.7	90.7	9.62	94.4	100.4
of which young cattle	10.00	99.2	92.7	10.27	96.0	102.2
Pigs ^a	9.33	98.9	129.5	8.38		120.9
Poultry	5.88	96.9	89.1			
Cows' milk – per 1 hl	188.67	97.5	80.7			

a - No data.

Data on procurement prices were calculated on the basis of information on value and quantity of procurement by legal persons and independent organizational entities without legal personality (without natural persons). Indices of procurement prices and prices received by farmers on marketplaces were calculated on the basis of absolute data expressed with more precision than In the tables.

² Procurement prices – excluding sowing seed.

³ Procurement prices – total (of which: edible early kinds, seed, edible late, industrial, of which starch). Marketplaces prices – edible excluding early kinds.

⁴ Marketplaces prices – average weighted price of cattle for slaughter calculated with the adoption of the structure of procurement quantity of young cattle and cows for slaughter.

Prices of major agricultural products in July 2023

In July 2023 procurement price of **wheat** (93.13 PLN per dt) increased in comparison with the previous month (by 1.5%), but it was lower than a year ago (by 40.2%). On marketplaces, wheat was sold for 130.46 PLN per dt, i.e. by 2.6% cheaper than in June this year and by 25.2% – than in the corresponding period 2022.

The price of **rye** in procurement (68.20 PLN per dt) was decreased compared to both June this year (by 2.7%) and July 2022 (by 46.3%). The transaction price of rye on marketplace (103.34 PLN per dt) decreased by 1.0% on a monthly basis and by 20.5% on an annual basis.

In July 2023 132.24 PLN was paid per dt of **potatoes** in procurement, i.e. by 8.8% less than in the previous month, while by 60.3% more than in the corresponding period 2022. The price of potatoes on marketplaces (185.56 PLN per dt) decreased by 0.6% as related to June this year, but increased by 33.6% compared to July 2022.

The procurement price of **cattle for slaughter** (9.75 PLN per kg) was lower on a monthly basis (by 2.3%), and also on an annual basis (by 9.3%). On marketplaces cattle for slaughter (9.62 PLN per kg) was sold by 5.6% cheaper than in June this year, but by 0.4% more expensive than in the corresponding period of the last year.

In July 2023 9.33 PLN was paid per kg of **pigs for slaughter** in procurement, i.e. by 1.1% less than a month ago, while by 29.5% more than a year ago. On marketplaces the price of this livestock (8.38 PLN per kg) was by 20.9% higher than in July 2022.

The procurement price of **poultry for slaughter** (5.88 PLN per kg) decreased in comparison with June this year (by 3.1%), as well as compared to the same period of the last year (by 10.9%).

188.67 PLN was paid in procurement per hl of **cows' milk**, i.e. by 2.5% less than in the previous month and by 19.3% – than in July 2022.

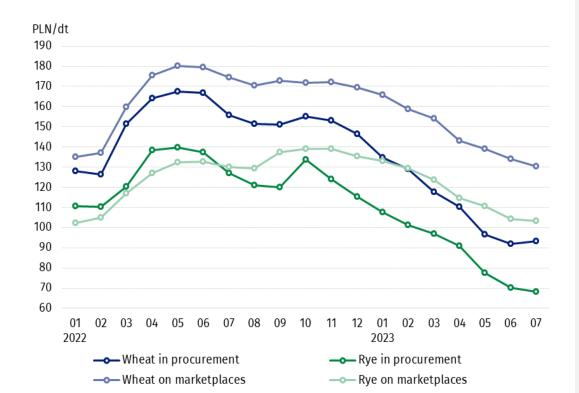


Chart 3. Procurement and marketplaces prices of wheat and rye

Chart 4. Procurement and marketplaces prices of potatoes

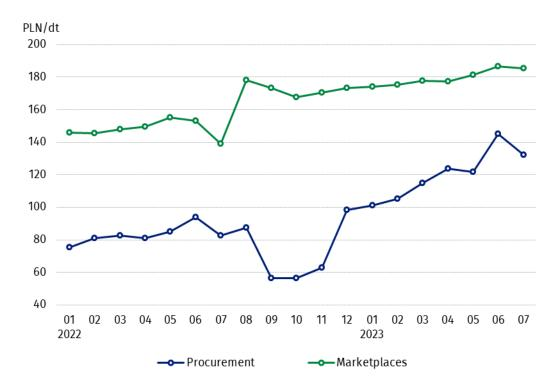


Chart 5. Procurement and marketplaces prices of cattle for slaughter and pigs for slaughter

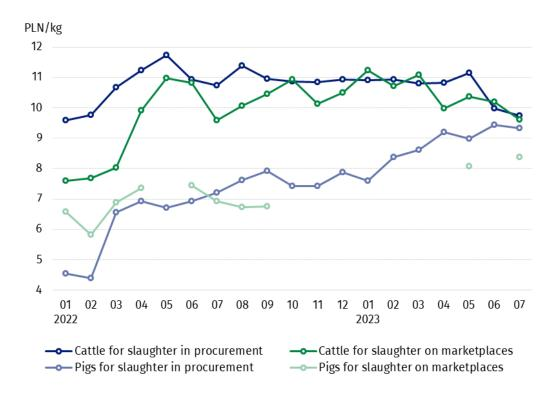
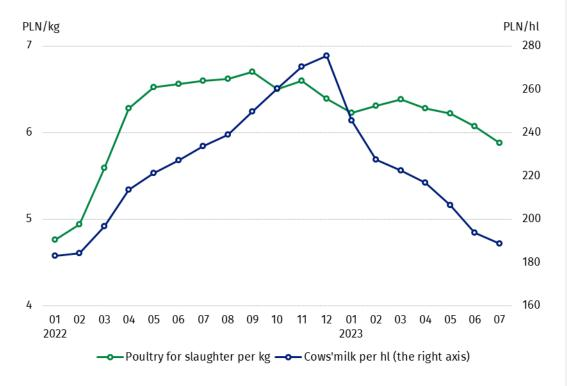


Chart 6. Procurement prices of poultry for slaughter and cows' milk



The differentiation of the level of prices of basic agricultural products in particular voivodships is presented in Table 2 for procurement prices and in Table 3 for prices obtained by farmers on marketplaces (Excel sheet).

In case of quoting Statistics Poland data, please provide information: "Source of data: Statistics Poland", and in case of publishing calculations made on data published by Statistics Poland, please include the following disclaimer: "Own study based on figures from Statistics Poland".

Prepared by:

Trade and Services Departament

Director Ewa Adach-Stankiewicz

Phone: (+48 22) 608 31 24

Press Office

Phone: (+48 22) 608 38 04

e-mail: obslugaprasowa@stat.gov.pl

Issued by:

The Spokesperson for the President of Statistics Poland

Karolina Banaszek

Phone: (+48) 695 255 011

www.stat.gov.pl/en/

GlownyUrzadStatystyczny

gus_stat

glownyurzadstatystycznygus

in glownyurzadstatystyczny

Related information

Socio-economic situation of the country in 2023

Procurement and prices of agricultural products in 2022

Prices in the national economy in 2021

Data available in databases

BDL - Prices in agriculture (monthly and annual data)

DBW - Prices in agriculture (monthly and annual data)

Terms used in official statistics

Procurement of agricultural products

Procurement prices

Marketplace

Marketplace prices