

# Prices of agricultural products in May 2023

21.06.2023



a decrease in procurement prices of basic agricultural products in comparison with May 2022 Procurement prices of basic agricultural products<sup>1</sup> decreased in May 2023 in comparison with the previous month (by 3.6%) as well as while compared to the corresponding period of the last year (by 4.6%).

Chart 1. Changes in procurement prices of basic agricultural products in relation to the previous month



In May 2023, compared to April 2023, the procurement prices of all basic agricultural products except cattle for slaughter decreased

Chart 2. Changes in procurement prices of basic agricultural products in relation to the corresponding month of the previous year



Procurement prices of basic agricultural products, except pigs for slaughter, in May 2023 were lower than those recorded in May 2022

<sup>&</sup>lt;sup>1</sup> Wheat, rye, cattle for slaughter, pigs for slaughter, poultry, cows' milk

### Procurement prices and marketplace prices received by farmers

In May 2023, in comparison with the previous month, as well as compared to the corresponding period of the last year, both in procurement and on marketplaces, prices of agricultural products were lower. On a monthly basis only an increase in prices of potatoes on marketplaces and cattle for slaughter on both markets was noted, while on an annual basis – pigs for slaughter in procurement and potatoes (in procurement and on marketplaces).

Table 1. Prices of agricultural products (excluding VAT) in May 2023

Specification	Procurement prices			Marketplaces prices		
	05 2023					
	in zloty	04 2023=100	05 2022=100	in zloty	04 2023=100	05 2022=100
Cereal grain <sup>2</sup> – per 1 dt						
Wheat	96.61	87.6	57.7	139.06	97.2	77.2
Rye	77.57	85.2	55.5	110.60	96.6	83.6
Barley	86.75	92.3	59.3	132.20	96.3	83.8
Triticale	88.17	86.6	58.3	123.71	96.5	81.5
Oat	88.27	94.3	74.0	122.60	95.8	94.8
Maize	94.66	90.1	67.3	151.05	99.8	86.8
Potatoes³– per 1 dt	121.82	98.4	143.5	181.21	102.3	116.9
Animals for slaughter						
– per kg Cattle (excl. calves)⁴	11.14	102.9	95.1	10.36	103.8	94.4
of which young cattle	11.40	103.4	96.5	10.83	102.5	94. 8
Pigs <sup>a</sup>	8.99	97.8	134.2	8.08		
Poultry	6.22	99.2	95.5			
Cows' milk – per 1 hl	206.52	95.3	93.4			

#### a - No data.

Data on procurement prices were calculated on the basis of information on value and quantity of procurement by legal persons and independent organizational entities without legal personality (without natural persons). Indices of procurement prices and prices received by farmers on marketplaces were calculated on the basis of absolute data expressed with more precision than In the tables.

<sup>&</sup>lt;sup>2</sup> Procurement prices – excluding sowing seed.

<sup>&</sup>lt;sup>3</sup> Procurement prices – total (of which: edible early kinds, seed, edible late, industrial, of which starch). Marketplaces prices – edible excluding early kinds.

<sup>&</sup>lt;sup>4</sup> Marketplaces prices – average weighted price of cattle for slaughter calculated with the adoption of the structure of procurement quantity of young cattle and cows for slaughter.

### Prices of major agricultural products in May 2023

In May 2023 procurement price of **wheat** (96.61 PLN per dt) decreased in comparison with the previous month (by 12.4%), and also on an annual basis (by 42.3%). On marketplaces, wheat was sold for 139.06 PLN per dt, i.e. by 2.8% cheaper than in April this year and by 22.8% – than in May 2022.

The price of **rye** in procurement amounted to 77.57 PLN per dt and was lower compared to both April this year (by 14.8%) and May 2022 (by 44.5%). The transaction price of rye on marketplace (110.60 PLN per dt) decreased by 3.4% on a monthly basis and by 16.4% on an annual basis.

In May 2023 121.82 PLN was paid per dt of **potatoes** in procurement, i.e. by 1.6% less than in the previous month, but by 43.5% more than in the corresponding period 2022. The price of potatoes on marketplaces (181.21 PLN per dt) increased as related to April this year (by 2.3%), as well as compared to May 2022 (by 16.9%).

The procurement price of **cattle for slaughter** (11.14 PLN per kg) increased on a monthly basis (by 2.9%), but decreased on an annual basis (by 4.9%). On marketplaces cattle for slaughter (10.36 PLN per kg) was sold more expensive than in April this year (by 3.8%), but cheaper than in the corresponding period of the last year (by 5.6%).

In May 2023 8.99 PLN was paid per kg of **pigs for slaughter** in procurement, i.e. by 2.2% less than a month ago, but by 34.2% more than a year ago.

The procurement price of **poultry for slaughter** (6.22 PLN per kg) decreased in comparison with April this year (by 0.8%), as well as compared to the same period 2022 (by 4.5%).

206.52 PLN was paid in procurement per hl of **cows' milk**, i.e. by 4.7% less than in the previous month and by 6.6% – than in May 2022.

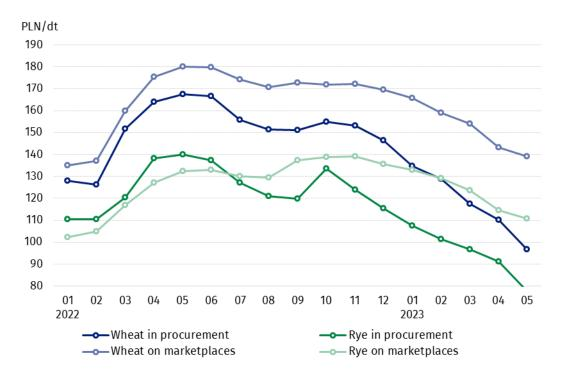


Chart 3. Procurement and marketplaces prices of wheat and rye

Chart 4. Procurement and marketplaces prices of potatoes

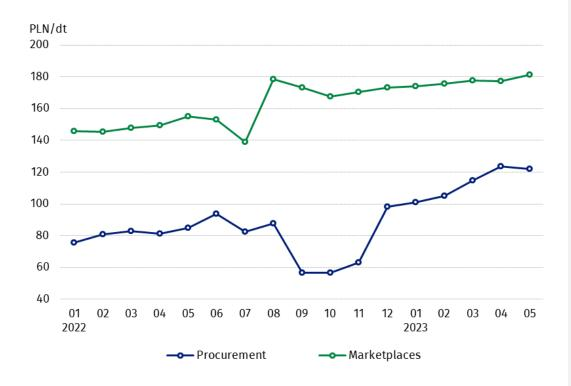


Chart 5. Procurement and marketplaces prices of cattle for slaughter and pigs for slaughter

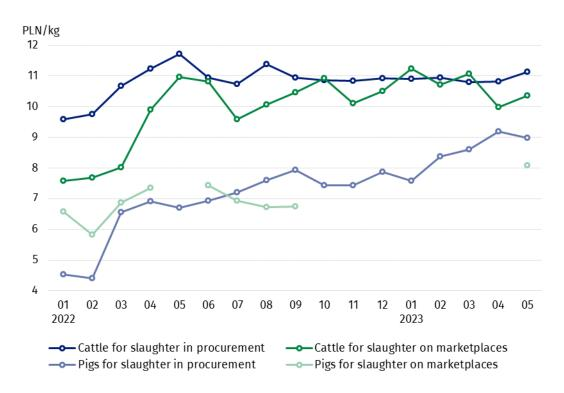
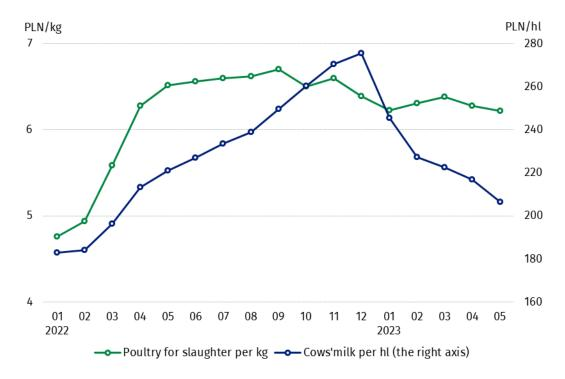


Chart 6. Procurement prices of poultry for slaughter and cows' milk



The differentiation of the level of prices of basic agricultural products in particular voivodships is presented in Table 2 for procurement prices and in Table 3 for prices obtained by farmers on marketplaces (Excel sheet).

In case of quoting Statistics Poland data, please provide information: "Source of data: Statistics Poland", and in case of publishing calculations made on data published by Statistics Poland, please include the following disclaimer: "Own study based on figures from Statistics Poland".

Prepared by:

**Trade and Services Departament** 

**Director Ewa Adach-Stankiewicz** 

Phone: (+48 22) 608 31 24

**Press Office** 

Phone: (+48 22) 608 38 04

e-mail: obslugaprasowa@stat.gov.pl

Issued by:

The Spokesperson for the President of Statistics Poland

Karolina Banaszek

Phone: (+48) 695 255 011

www.stat.gov.pl/en/

**G**lownyUrzadStatystyczny

gus\_stat

glownyurzadstatystycznygus

in glownyurzadstatystyczny

### **Related information**

Socio-economic situation of the country in 2023

Procurement and prices of agricultural products in 2022

Prices in the national economy in 2021

## Data available in databases

BDL - Prices in agriculture (monthly and annual data)

DBW - Prices in agriculture (monthly and annual data)

### **Terms used in official statistics**

Procurement of agricultural products

**Procurement prices** 

**Marketplace** 

Marketplace prices