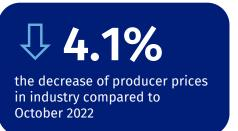


Price indices of sold production of industry in October 2023

21.11.2023



According to preliminary data, the prices of sold production of industry in October 2023 decreased compared to September 2023 by 0.5%, as well as compared to the corresponding month of the previous year - by 4.1%.

Table 1. Price indices of sold production of industry in September and October 2023

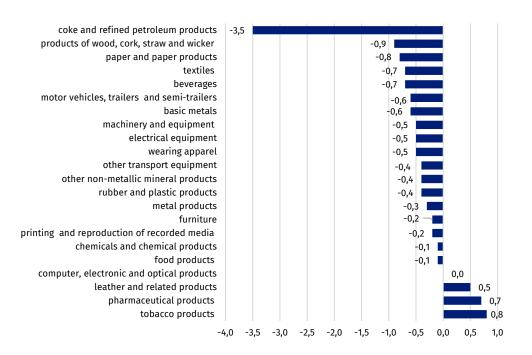
SPECIFICATION	09 2023		10 2023			01-10 2023
	08 2023=100	corresponding period 2022=100		09 2023=100	12 2022=100	01-10 2022=100
TOTAL	100.3	97.3*	95.9	99.5	95.6	104.1
Mining and quarrying	102.4*	102.8*	104.4	98.7	104.8	114.9
Manufacturing	100.4*	94.5*	92.5	99.4	94.0	99.6
Electricity. gas. steam and air conditioning supply	98.8*	108.3*	112.3	99.9	98.2	131.7
Water supply; sewerage. waste management and remediation activities	100.6*	103.3*	103.6	100.2	103.2	104.0

^{*} Data revised.

Prices changes of sold production of industry in October 2023 compared to September 2023

According to preliminary data, **the prices of sold production of industry** in October 2023 were 0.5% lower than in September 2023. The prices decreased the most in **mining and quarrying** by 1.3%, of which in mining of metal ores by 4.5% with a slight increase in mining of coal and lignite by 0.1%. **In the manufacturing** section prices have been reduced by 0.6%. Among divisions of manufacturing the biggest decrease in prices was recorded in manufacture of coke and refined petroleum products (by 3.5%)other transport equipment (by 1.0%). The prices increased the most in manufacture of tobacco products (by 0.8%).

Chart 1. Prices changes of sold production of industry by sections in October 2023 compared to September 2023



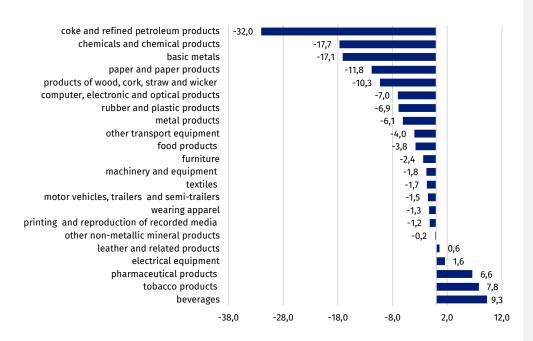
Among divisions of manufacturing in October 2023 in comparison to the previous month the prices dropped the most in manufacture of coke and refined petroleum products

A price drop was recorded in electricity, gas, steam and air conditioning supply section by 0.1%. In water supply; sewerage, waste management and remediation activities section the prices increased by 0.2%.

Prices changes of sold production of industry in October 2023 compared to October 2022

In October 2023 **the prices of sold production of industry** compared to the corresponding month of the previous year decreased by 4.1%. The decrease was recorded in **manufacturing** by 7.5%, of which in manufacture of coke and refined petroleum products by 32.0%. The prices were increased the most in production of beverages by 9.3%.

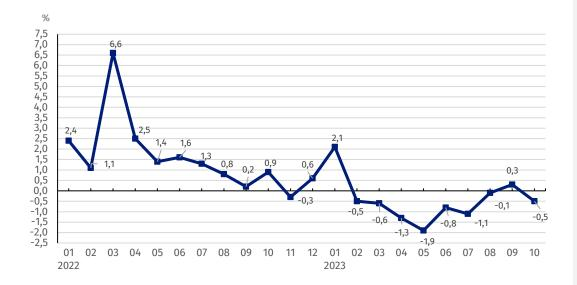
Chart 2. Prices changes of sold production of industry in October 2023 compared to October 2022



In October 2023
in comparison to the
corresponding month of the
previous year, the prices
in manufacture of coke and
refined petroleum products
decreased the most.
The highest increase
in prices was recorded
in manufacture of beverages

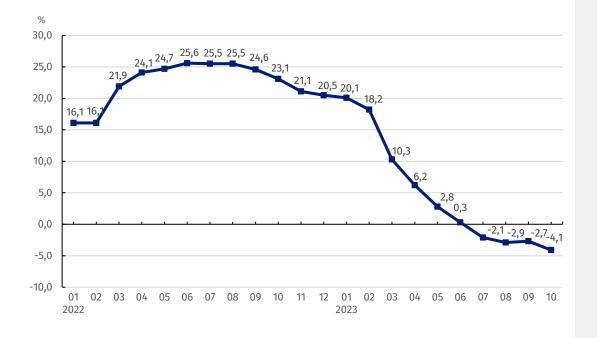
The price increase was recorded in the section water supply; sewerage, waste management and remediation activities in annual terms by 3.6%, as well as in mining and quarrying section by 4.4%, of which in mining of coal and lignite by 10.0%. with the price drop in the mining of metal ores by 5.5%. In electricity, gas, steam and air conditioning supply section prices have increased by 12.3%.

Chart 3. Prices changes of sold production of industry in 2022-2023 in relation to the previous period



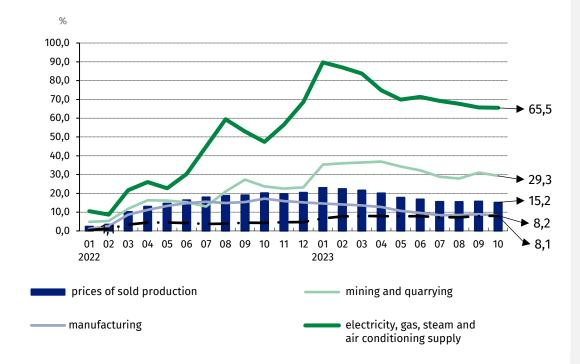
In October 2023, compared to September 2023, there was a decrease in prices of industrial production sold by 0.5%

Chart 4. Prices changes of sold production of industry in 2022-2023 in relation to the same period of the previous year



In October 2023, a further slowdown was observed, with a decrease in price growth dynamics of sold production of industry was recorded in annual terms

Chart 5. Prices changes of sold production of industry by sections NACE in 2022-2023 in relation to December 2021



In case of quoting Statistics Poland data, please provide information: "Source of data: Statistics Poland", and in case of publishing calculations made on data published by Statistics Poland, please include the following disclaimer: "Own study based on figures from Statistics Poland".

Prepared by:

The Trade and Services Department

Director Ewa Adach-Stankiewicz

Phone: (+48 22) 608 31 24

Press Office

Phone: (+48 22) 608 38 04

e-mail: obslugaprasowa@stat.gov.pl

Issued by:

The Spokesperson for the President of Statistics Poland

Karolina Banaszek

Phone: (+48) 695 255 011

stat.gov.pl/en/

X @StatPoland

GlownyUrzadStatystyczny

gus_stat

glownyurzadstatystycznygus

in glownyurzadstatystyczny

Related information

Statistical Bulletin

News Releases

Data available in databases

<u>Analytical Platform - Knowledge Databases</u>

Macroeconomic Data Bank

Prices indices (Topics: Prices. Trade)

Terms used in official statistics

Price index of sold production of industry