

Price indices of sold production of industry in April 2021

21.05.2021

NEWS RELEASES



According to preliminary data, in April 2021 the prices of sold production of industry increased compared to March 2021 by 0.5 % and compared to that recorded in the corresponding month of the previous year - by 5.3%.

Table 1. Price indices of sold production of industry in April 2021

	03 2021		04 2021			01-04 2021
SPECIFICATION	02 2021=100	corresponding period 2020=100		03 2021=100	12 2020=100	01-04 2020=100
TOTAL	101.6*	104.2*	105.3	100.5	104.1	103.2
Mining and quarrying	104.1	123.3	122.1	100.2	110.2	118.0
Manufacturing	101.6*	103.6*	105.0	100.6	104.2	102.6
Electricity, gas, steam and air conditioning supply	100.4*	102.5*	102.5	100.1	101.8	102.2
Water supply; sewerage, waste management and remediation activities	100.5	103.5	103.3	100.1	101.2	103.4

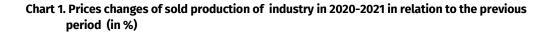
* Data revised.

According to preliminary data, the prices of sold production of industry in April 2021 were higher by 0.5% compared to March 2021. Prices growth was recorded in all sections of the industry. The highest growth of prices was recorded in the section manufacturing by 0.6%, with multidirectional price changes in individual divisions. The prices increased in manufacture of basic metals (by 2.1%). The prices growth was recorded also, among others, in manufacture: of chemicals and chemical products (by 1.9%), of textiles (by 1.1%), of computer, electronic and optical products (by 1.0%), of rubber and plastic products (by 0.9%), of paper and paper products (by 0.8%), of tobacco products and of metal products (by 0.7% each), of food products as well as of other non-metallic mineral products (by 0.6% each), of products of wood, cork, straw and wicker (by 0.5%), of electrical equipment (by 0.4%), of pharmaceutical products (by 0.3%), of coke and refined petroleum products as well as of furniture (by 0.2% each) and of machinery and equipment (by 0.1%). However, the prices decreased, among other things, in manufacture: of printing and reproduction of recorded media as well as of other transport equipment (by 0.1% each), of beverages as well as and of motor vehicles, trailers and semi-trailers (by 0.2% each), of wearing apparel (by 0.4%) as well as of leather and related products (by 0.5%). The prices in the section **mining and quarrying** increased by 0.2%, of which in mining of metal ores- by 1.0%, with the prices drop in mining of coal and lignite - by 0.6%. The prices in sections electricity, gas, steam and air conditioning supply as well as water supply; sewerage, waste management and remediation activities increased by 0.1% each.

In April 2021 the prices of sold production of industry compared to April 2020 increased by 5.3%. Prices growth was recorded in all sections of the industry. The prices the most increased in the section **mining and quarrying -** by 22.1%, of which in mining of metal ores by 60.1%, with the prices drop in mining of coal and lignite - by 2.3%. The prices in **manufac**turing increased by 5.0%, with multidirectional prices movements in individual divisions. The prices the most increased in manufacture of coke and refined petroleum products (by 70.7%). The prices were also higher than in the year before, among other things, in manufacture: of basic metals (by 14.3%), of chemicals and chemical products (by 7.4%), of products of wood, cork, straw and wicker (by 3.4%), of metal products (by 2.5%), of pharmaceutical products (by 2.3%), of computer, electronic and optical products (by 2.2%), of food products (by 1.8%), of other transport equipment (by 1.6%), of paper and paper products as well as of rubber and plastic products (by 1.3% each), of motor vehicles, trailers and semi-trailers (by 1.2%), of electrical equipment (by 1.1%), of beverages (by 1.0%), of furniture (by 0.9%), of other non-metallic mineral products (by 0.4%). The prices in manufacture of machinery and equipment remained at a level similar to that recorded in the previous year. However, the prices decreased, among other things, in manufacture: of leather and related products (by 0.3%), of tobacco products (by 0.5%), of textiles (by 0.6%). The deepest drop of prices compared to April 2020 was recorded in manufacture of wearing apparel (by 3.6%). The prices in the section water supply; sewerage, waste management and remediation activities also increased in annual term - by 3.3% and in the section electricity, gas, steam and air conditioning supply - by 2.5%.

Among divisions of manufacturing in April 2021 in comparison with the previous month, the prices the most increased in manufacture of basic metals

Among divisions of manufacturing in April 2021, compared to the same month of the previous year, the most increased prices in manufacture of coke and refined petroleum products



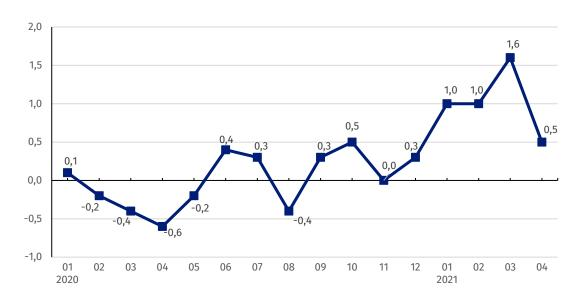
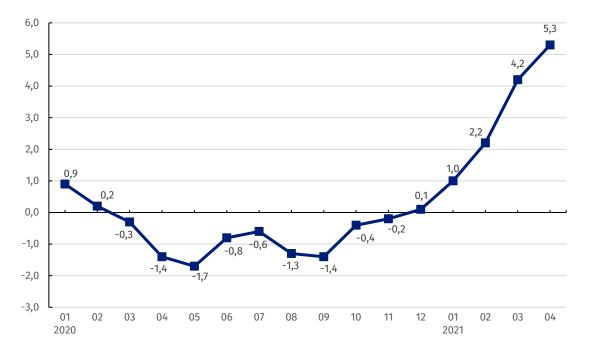
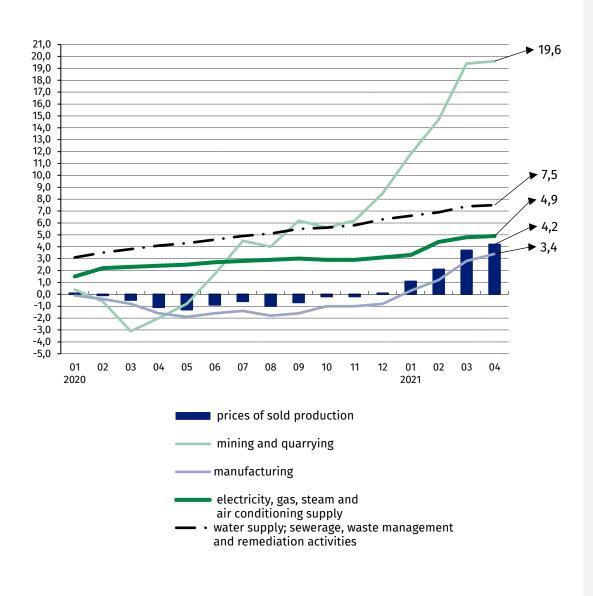


Chart 2. Prices changes of sold production of industry in 2020-2021 in relation to the same period of the previous year (in %)



3

Chart 3. Prices changes of sold production of industry by sections NACE in 2020-2021 in relation to December 2019 (in %)



In case of quoting Statistics Poland data, please provide information: "Source of data: Statistics Poland", and in case of publishing calculations made on data published by Statistics Poland, please include the following disclaimer: "Own study based on figures from Statistics Poland".

Prepared by: **The Trade and Services Department Director Ewa Adach-Stankiewicz** Office: tel. (+48 22) 608 31 24

Office: tel. (+48 22) 608 34 91, 608 38 04

e-mail: obslugaprasowa@stat.gov.pl

Issued by: **The Spokesperson for the President of Statistics Poland Karolina Banaszek** Mobile: (+48) 695 255 011

Press Office

🜐 www.stat.gov.pl/en/



@GlownyUrzadStatystyczny

Related information

Statistical Bulletin

News Releases

Data available in databases

Analytical Platform - Knowledge Databases Macroeconomic Data Bank Prices indices (Topics: Prices, Trade)

Terms used in official statistics

Price index of sold production of industry